

# 2016 School Progress Report

### **KIPP Ascend Charter School**

1616 S Avers Ave Chicago, II 60623 (773)521-4399 • http://www.kippchicago.org • @ChiPubSchools

# Level 1+ Level 1 Level 2+ Level 2 Level 3 Not Enough Data

#### **School Quality Rating**

This school recieved a Level 1 rating based on the CPS School Quality Rating Policy (SQRP). More information about what this rating means and how it is calculated is available at cps.edu/sqrp.

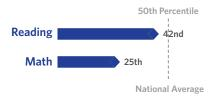
#### **Accountability Status: Not Applicable**

This school does not receive an official accountability status because its performance measures are determined by its contract with the Chicago Board of Education.

#### **Student Growth**



Student Growth at this school was average, which means the change in NWEA test scores between Spring 2015 and Spring 2016 was about the same at this school as at other schools nationally with the same pretest score.



### **Student Attainment**



Student Attainment at this school was below average, which means NWEA test scores in Spring 2016 were lower than the national average score.



# **School Culture & Climate**



This school is "Well-Organized for Improvement" which means that the school has a very strong culture and climate, suggesting the school is set up for success. Results are based on student and teacher responses to the My Voice, My School 5Essentials survey. For more information on this survey and additional measures of school culture and climate, visit cps.5-essentials.org.



**Teacher Participation Rate:** 

93.6%

**Student Participation Rate:** 

64.8%

# **Early Education Award**

This school does not have preschool program.

# **Healthy Schools**



Students learn better at healthy schools! This school is working towards achieving Healthy CPS. Schools must earn four badges to become Healthy CPS. Learn more by visiting cps.edu/healthycps.

# **Creative Schools**









This school is Emerging in the arts. It rarely meets the goals and priorities outlined in the CPS Arts Education Plan including Staffing & Instruction, Partnerships, Community & Culture, and Budget & Planning. To learn more, visit cpsarts.org/creative-schools-certification.

# **Supportive Schools**



This school did not submit an application for the Supportive School Certification.

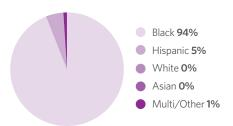
## **School Stats**

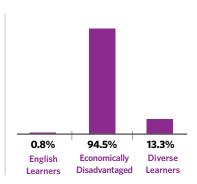
**School Type:** Charter

**Enrollment:** 623 **Grades Served:** K-9

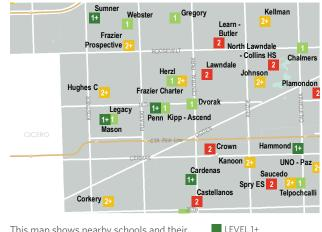
ADA Accessibility Level: Usable

# **Demographics**





# **Neighborhood Map**



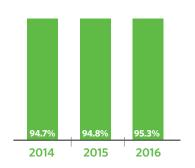
This map shows nearby schools and their SQRP ratings based on their performance in the 2015-16 school year. An interactive version of this map, the School Locator, is available at cps.edu/schools.

LEVEL 1

LEVEL 2+
LEVEL 2
LEVEL 3

NOT ENOUGH DATA

#### **Attendance**



# Grades 3-8 On Track The percent of students in grades 3-8 who have an ordered at a C or his

The percent of students in grades 3-8 who have an attendance rate of 95% or greater and earned a C or higher in reading and math

#### N/A N/A N/A 2014 2015 2016

#### **School Connectedness**

Students' reported sense of membership in the school community on the 5Essentials survey





2015

2016

# **English Learners**

The percent of students meeting annual growth targets





2015

2016

# **Suspension Practices**

The percent of students who received one or more out-of-school suspensions





Classroom Rigor
Students' perception of rigor in
the classroom





2015

2016

# Parent Survey

#### **School Community**

NOT ENOUGH DATA

#### **Parent-Teacher Partnership**

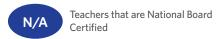
NOT ENOUGH DATA

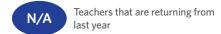
#### **Quality of Facilities**

NOT ENOUGH DATA

Response Rate: <30%

#### **Teachers**





N/A Teacher attendance

