2015 School Progress Report

YCCS-West Town Acad Alternative HS

500 N Sacramento Blvd Chicago, IL 60612 (312)563-9044 • @ChiPubSchools

Level 1+ Level 1 Level 2+ Level 2 Level 3 Not Enough Data

School Quality Rating

This school recieved a Level 1 rating based on the CPS School Quality Rating Policy (SQRP). More information about what this rating means and how it is calculated is available at cps.edu/sqrp.

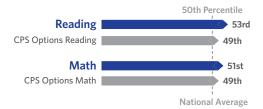
Accountability Status: Not Applicable

This school does not receive an official accountability status because its performance measures are determined by its contract with the Chicago Board of Education.

Student Growth



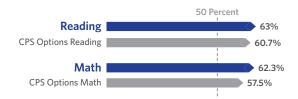
Student Growth measures the change in STAR test scores between two points in time: either fall to spring, winter to spring, or fall to winter depending on available test scores. The growth at this school is above average, which means the students at this school generally showed higher growth than students nationally with the same pretest scores.



Students Making Growth Targets



Students Making Growth Targets is the percent of students who reached the 40th percentile growth on STAR. This school has a high number students reaching this level of growth.



School Culture & Climate



This school is "Moderately Organized for Improvement" which means that the school has both strengths and weaknesses in their culture and climate. Results are based on student and teacher responses to the My Voice, My School 5Essentials survey. For more information on this survey and additional measures of school culture and climate, visit cps.5-essentials.org/2015.



Teacher Participation:

82.4%

Student Participation:

53.7%

Healthy Schools





This school has not achieved Healthy School Certified Status. Moving forward, the district will no longer use the HealthierUS School Challenge to determine a school's status. To better measure a school's commitment to a safe and healthy learning environment, schools must earn four badges to become Healthy CPS beginning SY16-17. Learn more by emailing oshw@cps.edu.

Supportive Schools



This school is in the process of being reviewed for its implementation of supports for social and emotional learning (SEL) and will receive a rating next year. For information about this new certification, visit cps.edu/sel.

Early College and Career Programs

Early College and Career Programs allow students to earn college credit or career credentials while still in high school.











This school has no Early College and Career Programs at this time.

Creative Schools











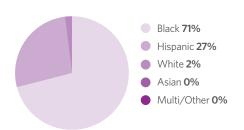
This school has an arts designation of Incomplete Data, and may or may not meet the goals and priorities of the CPS Arts Education Plan, but the school has insufficient data available to complete an assessment. To learn more, visit cpsarts.org/creative-schools-certification.

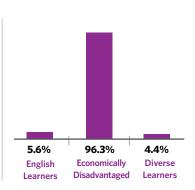
School Stats

School Type: Charter

Grades Served: 9-12 Enrollment: 160

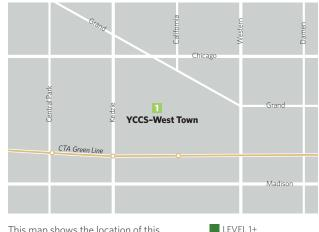
Demographics





Stabilization Rate The percent of students who remain enrolled, completed the program, graduated or transferred

Neighborhood Map



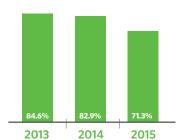
This map shows the location of this Options school. An interactive version of this map, the School Locator, is available at cps.edu/schools.

LEVEL 2 LEVEL 3 NOT ENOUGH DATA

LEVEL 1

LEVEL 2+

Attendance



Growth in Attendance

The percent of students with at least 90% attendance or have improved by at least 3 percentage points

54.3%

78%

THIS YEAR

LAST YEAR

One-Year Graduation Rate

85.2% 2014

Students Passing All

of Their Classes

2015



75.1%

THIS YEAR

96.7%

LAST YEAR

THIS YEAR

LAST YEAR

Parent Survey

School Community

NOT ENOUGH DATA

Parent-Teacher Partnership

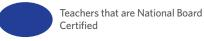
NOT ENOUGH DATA

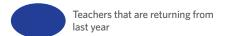
Quality of Facilities

NOT ENOUGH DATA

Response Rate: < 30%

Teachers







Suspension Practices

The percent of students who received one or more out-of-school suspensions





