# 2015 School Progress Report

## **Kenwood Academy High School**

5015 S Blackstone Ave Chicago, IL 60615 (773)535-1350 • http://www.kenwoodacademy.org • @ChiPubSchools

# Level 1+

Level 2+

Level 2

Not Enough Data

#### **School Quality Rating**

This school recieved a Level 1+ rating based on the CPS School Quality Rating Policy (SQRP). More information about what this rating means and how it is calculated is available at cps.edu/sqrp.

### **Accountability Status: Good Standing**

This school is in Good Standing, based on this and last year's SQRP ratings. This means that the Local School Council (LSC) will oversee this school's funding allocations, Continuous Improvement Work Plan (CIWP) and principal evaluations. More information is available at cps.edu/LSC.

#### **Student Growth**



Student Growth at this school was average, which means the growth in student test scores from PLAN in 2014 to ACT in 2015 was about the same at this school than other schools with the same pretest score.



### **Student Attainment**



Student Attainment at this school was average, which means ACT scores in Spring 2015 were about the same as the national average score.



### **School Culture & Climate**



This school is "Well-Organized for Improvement" which means that the school has a very strong culture and climate, suggesting the school is set up for success. Results are based on student and teacher responses to the My Voice, My School 5Essentials survey. For more information on this survey and additional measures of school culture and climate, visit cps.5-essentials.org/2015.



Teacher Participation: 87%

Student Participation: 84.7%

# **Healthy** Schools





This school has not achieved Healthy School Certified Status. Moving forward, the district will no longer use the HealthierUS School Challenge to determine a school's status. To better measure a school's commitment to a safe and healthy learning environment, schools must earn four badges to become Healthy CPS beginning SY16-17. Learn more by emailing oshw@cps.edu.

# **Supportive Schools**



This school is in the process of being reviewed for its implementation of supports for social and emotional learning (SEL) and will receive a rating next year. For information about this new certification, visit cps.edu/sel.

# **Early College and Career Programs**

Early College and Career Programs allow students to earn college credit or career credentials while still in high school.











## **Creative Schools**







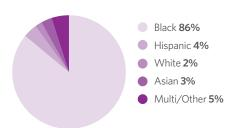
This school is Excelling in the arts. It meets the goals and priorities outlined in the CPS Arts Education Plan, including Staffing & Instruction, Partnerships, Community & Culture, and Budget & Planning. To learn more, visit cpsarts. org/creative-schools-certification.

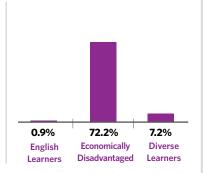
### **School Stats**

School Type: Neighborhood

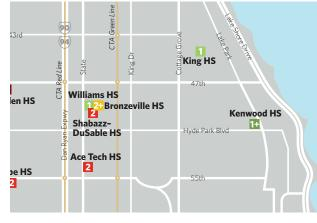
**Enrollment:** 1757 **Grades Served:** 7-12

# **Demographics**





# **Neighborhood Map**



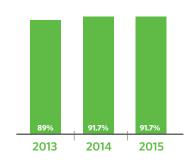
This map shows nearby schools and their SQRP ratings based on their performance in the 2014-15 school year. An interactive version of this map, the School Locator, is available at cps.edu/schools.

LEVEL 1+ LEVEL 1 LEVEL 2+ LEVEL 2

NOT ENOUGH DATA

LEVEL 3

#### **Attendance**



#### Freshmen On Track

The percent of freshmen who earned five or more credits without failing more than a semester core class

THIS YEAR

LAST YEAR

#### **School Connectedness**

Students' reported sense of membership in the school community on the 5Essentials survey

**STRONG** 

THIS YEAR

LAST YEAR

#### **Suspension Practices**

The percent of students who received one or more out-of-school suspensions

THIS YEAR

LAST YEAR

#### **Graduation Rate**



#### **College Enrollment of Graduates**

**THIS YEAR** 

LAST YEAR

#### **Early College and Career Credential Attainment**

31.5% LAST YEAR

**THIS YEAR** 

#### **One-Year Dropout Rate**

2.1% **THIS YEAR** 

# **Parent Survey**

NEUTRAL

#### **Parent-Teacher Partnership**

WEAK

**NEUTRAL** 

Response Rate: 34%

#### **Teachers**

10.6%

Teachers that are National Board Certified

88%

Teachers that are returning from last year

95.5%

Teacher attendance

