

2015 School Progress Report

UNO Charter School - Rogers Park

7416 N Ridge Ave Chicago, IL 60645 (312)455-5442 • http://www.unocharterschools.org • @ChiPubSchools

Level 1+ Level 2+ Level 2 Level 3 Not Enough Data

School Quality Rating

This school recieved a Level 2+ rating based on the CPS School Quality Rating Policy (SQRP). More information about what this rating means and how it is calculated is available at cps.edu/sqrp.

Accountability Status: Not Applicable

This school does not receive an official accountability status because its performance measures are determined by its contract with the Chicago Board of Education.

Student Growth



CPS does not have enough information about students' EPAS test scores from this school to determine its growth compared to other schools nationally.

ACT Average Growth



Student Attainment



CPS does not have enough information about students' ACT scores from this school to determine its attainment compared with national average attainment.

ACT Average Score



School Culture & Climate



This school is "Not Yet Organized for Improvement" which means there are several weaknesses with the school's culture and climate, suggesting that the school is not set up for success. Results are based on student and teacher responses to the My Voice, My School 5Essentials survey. For more information on this survey and additional measures of school culture and climate visit cps.5-essentials.org/2015.



Teacher Participation: 71.4%

Student Participation: 92.5%

Healthy Schools





This school has not achieved Healthy School Certified Status. Moving forward, the district will no longer use the HealthierUS School Challenge to determine a school's status. To better measure a school's commitment to a safe and healthy learning environment, schools must earn four badges to become Healthy CPS beginning SY16-17. Learn more by emailing oshw@cps.edu.

Supportive Schools



This school is in the process of being reviewed for its implementation of supports for social and emotional learning (SEL) and will receive a rating next year. For information about this new certification, visit cps.edu/sel.

Early College and Career Programs

Early College and Career Programs allow students to earn college credit or career credentials while still in high school.











This school has no Early College and Career Programs at this time.

Creative Schools











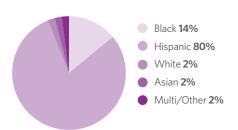
This school has an arts designation of Incomplete Data, and may or may not meet the goals and priorities of the CPS Arts Education Plan, but the school has insufficient data available to complete an assessment. To learn more, visit cpsarts.org/creative-schools-certification.

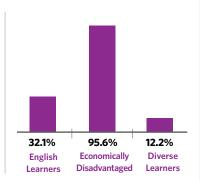
School Stats

School Type: Charter

Enrollment: 729 **Grades Served:** K-10

Demographics





Neighborhood Map



This map shows nearby schools and their SQRP ratings based on their performance in the 2014-15 school year. An interactive version of this map, the School Locator, is available at cps.edu/schools.

LEVEL 3

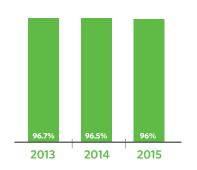
NOT ENOUGH DATA

LEVEL 1

LEVEL 2+

LEVEL 2

Attendance



Freshmen On Track

The percent of freshmen who earned five or more credits without failing more than a semester core class

71.1%



THIS YEAR

LAST YEAR

School Connectedness

Students' reported sense of membership in the school community on the 5Essentials survey





THIS YEAR

LAST YEAR

Suspension Practices

The percent of students who received one or more out-of-school suspensions





Graduation Rate



College Enrollment of Graduates





Early College and Career Credential Attainment





LAST YEAR

One-Year Dropout Rate

3.8% THIS YEAR



Parent Survey

School Community
NOT ENOUGH DATA

Parent-Teacher Partnership

NOT ENOUGH DATA

Quality of Facilities

NOT ENOUGH DATA

Response Rate: < 30%

Teachers

