

2015 School Progress Report

CICS - Longwood

1309 W 95th St Chicago, IL 60643

(773)238-5330 • http://www.longwoodcharter.org • @ChiPubSchools

Level 1+ Level 2+ Level 2 Level 3 Not Enough Data

School Quality Rating

This school recieved a Level 2+ rating based on the CPS School Quality Rating Policy (SQRP). More information about what this rating means and how it is calculated is available at cps.edu/sqrp.

Accountability Status: Not Applicable

This school does not receive an official accountability status because its performance measures are determined by its contract with the Chicago Board of Education.

Student Growth



Student Growth at this school was below average, which means the growth in student test scores from PLAN in 2014 to ACT in 2015 was less at this school than other schools with the same pretest score.



Student Attainment



Student Attainment at this school was below average, which means ACT scores in Spring 2015 were lower than the national average score.



School Culture & Climate



This school is "Partially Organized for Improvement" which means that the school's culture and climate has a few strengths, but also has several weaknesses. Results are based on student and teacher responses to the My Voice, My School 5Essentials survey. For more information on this survey and additional measures of school culture and climate visit cps.5-essentials.org/2015.



Teacher Participation: 88.3%

Student Participation: 57.7%

Healthy Schools





This school has not achieved Healthy School Certified Status. Moving forward, the district will no longer use the HealthierUS School Challenge to determine a school's status. To better measure a school's commitment to a safe and healthy learning environment, schools must earn four badges to become Healthy CPS beginning SY16-17. Learn more by emailing oshw@cps.edu.

Supportive Schools



This school is in the process of being reviewed for its implementation of supports for social and emotional learning (SEL) and will receive a rating next year. For information about this new certification, visit cps.edu/sel.

Early College and Career Programs

Early College and Career Programs allow students to earn college credit or career credentials while still in high school.











This school has no Early College and Career Programs at this time.

Creative Schools











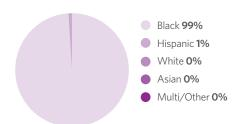
This school is Emerging in the arts. It rarely meets the goals and priorities outlined in the CPS Arts Education Plan including Staffing & Instruction, Partnerships, Community & Culture, and Budget & Planning. To learn more, visit cpsarts.org/creative-schools-certification.

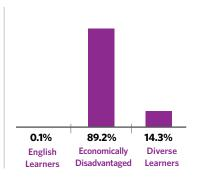
School Stats

School Type: Charter

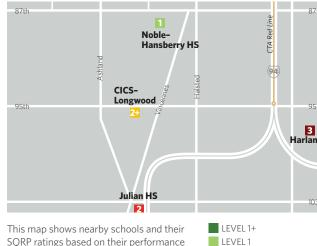
Enrollment: 1266 **Grades Served:** 1-12

Demographics





Neighborhood Map

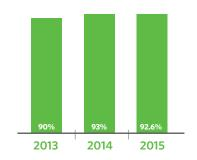


SQRP ratings based on their performance in the 2014-15 school year. An interactive version of this map, the School Locator, is available at cps.edu/schools.

LEVEL 2 LEVEL 3 NOT ENOUGH DATA

LEVEL 2+

Attendance



Freshmen On Track

The percent of freshmen who earned five or more credits without failing more than a semester core class





THIS YEAR

LAST YEAR

School Connectedness

Students' reported sense of membership in the school community on the 5Essentials survey





THIS YEAR

Suspension Practices

The percent of students who received one or more out-of-school suspensions





Graduation Rate



College Enrollment of Graduates

THIS YEAR

LAST YEAR

Early College and Career Credential Attainment

3.9% **THIS YEAR**

LAST YEAR

One-Year Dropout Rate

3.1% **THIS YEAR**

Parent Survey

School Community

NOT ENOUGH DATA

Parent-Teacher Partnership

NOT ENOUGH DATA

Quality of Facilities

NOT ENOUGH DATA

Response Rate: < 30%

Teachers

Teachers that are National Board Certified

Teachers that are returning from last year

Teacher attendance

