

2015 School Progress Report

William E B Dubois Elementary School

330 E 133rd St Chicago, IL 60827

(773)535-5582 • http://www.dubois.cps.edu • @ChiPubSchools



School Quality Rating

This school recieved a Level 2 rating based on the CPS School Quality Rating Policy (SQRP). More information about what this rating means and how it is calculated is available at cps.edu/sqrp.

Accountability Status: Provisional Support

This school is in Provisional Support, based on this and last year's SQRP ratings. This means that the district may oversee this school's curriculum, student services, staff development, or budget. More information is available at cps.edu/LSC

Student Growth



Student Growth at this school was below average, which means the change in NWEA test scores between Spring 2014 and Spring 2015 was less at this school than at other schools nationally with the same pretest score.



Student Attainment



Student Attainment at this school was far below average, which means NWEA test scores in Spring 2015 were much lower than the national average score.



School Culture & Climate



This school is "Organized for Improvement" which means that the school has a strong culture and climate with only a few areas for improvement. Results are based on student and teacher responses to the My Voice, My School 5Essentials survey. For more information on this survey and additional measures of school culture and climate, visit cps.5-essentials. org/2015.



Teacher Participation:

85.7%

Student Participation: 87.1%

Early Education Award



This school's preschool program has earned a Silver Circle of Quality award from the statewide quality rating system, meeting the quality of standards for early learning programs. For more information, visit excelerateillinois.com.

Healthy Schools





This school has not achieved Healthy School Certified Status. Moving forward, the district will no longer use the HealthierUS School Challenge to determine a school's status. To better measure a school's commitment to a safe and healthy learning environment, schools must earn four badges to become Healthy CPS beginning SY16-17. Learn more by emailing oshw@cps.edu.

Creative Schools



This school is Developing in the arts. It occasionally meets the goals and priorities of the CPS Arts Education Plan including Staffing & Instruction, Partnerships, Community & Culture and Budget & Planning. To learn more, visit cpsarts.org/creative-schools-certification.

Supportive Schools



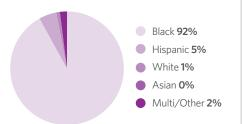
This school is in the process of being reviewed for its implementation of supports for social and emotional learning (SEL) and will receive a rating next year. For information about this new certification, visit www.cps.edu/sel.

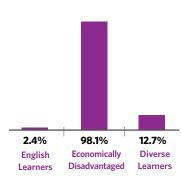
School Stats

School Type: Neighborhood

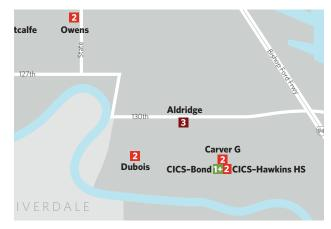
Grades Served: PE-8 Enrollment: 212

Demographics





Neighborhood Map



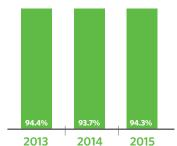
This map shows nearby schools and their SQRP ratings based on their performance in the 2014-15 school year. An interactive version of this map, the School Locator, is available at cps.edu/schools.

LEVEL 1 LEVEL 2+ LEVEL 2

LEVEL 1+

LEVEL 3 NOT ENOUGH DATA

Attendance



School Connectedness

Students' reported sense of membership in the school community on the 5Essentials survey





THIS YEAR

LAST YEAR

Classroom Rigor

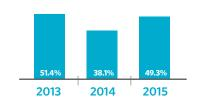
Students' perception of rigor in the classroom





THIS YEAR LAST YEAR

Grades 3-8 On Track



English Learners

The percent of students meeting annual growth targets





Suspension Practices

The percent of students who received one or more out-of-school suspensions





Parent Survey

STRONG

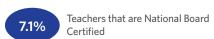
Parent-Teacher Partnership

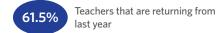
STRONG

STRONG

Response Rate: 73%

Teachers





93.4% Teacher attendance

