

2015 School Progress Report

Columbia Explorers Elementary Academy

4520 S Kedzie Ave Chicago, IL 60632

(773)535-4050 • http://www.columbiaea.cps.k12.il.us • @ChiPubSchools

Level 1+ Level 1 Level 2+ Level 2

Not Enough Data

School Quality Rating

This school recieved a Level 1+ rating based on the CPS School Quality Rating Policy (SQRP). More information about what this rating means and how it is calculated is available at cps.edu/sqrp.

Accountability Status: Good Standing

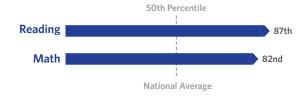
This school is in Good Standing, based on this and last year's SQRP ratings. This means that the Local School Council (LSC) will oversee this school's funding allocations, Continuous Improvement Work Plan (CIWP) and principal evaluations. More information is available at cps.edu/LSC

Student Growth



Level 3

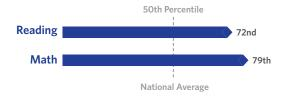
Student Growth at this school was above average, which means the change in NWEA test scores between Spring 2014 and Spring 2015 was greater at this school than at other schools nationally with the same pretest score.



Student Attainment



Student Attainment at this school was above average, which means NWEA test scores in Spring 2015 were higher than the national average score.



School Culture & Climate



This school is "Well-Organized for Improvement" which means that the school has a very strong culture and climate, suggesting the school is set up for success. Results are based on student and teacher responses to the My Voice, My School 5Essentials survey. For more information on this survey and additional measures of school culture and climate, visit cps.5-essentials.org/2015.



Teacher Participation:

96.2%

Student Participation:

98.8%

Early Education Award

This school's preschool program has not yet been awarded a Circle of Quality award. For more information, visit excelerateillinois.com.

Healthy Schools





This school has not achieved Healthy School Certified Status. Moving forward, the district will no longer use the HealthierUS School Challenge to determine a school's status. To better measure a school's commitment to a safe and healthy learning environment, schools must earn four badges to become Healthy CPS beginning SY16-17. Learn more by emailing oshw@cps.edu.

Creative Schools



This school is Developing in the arts. It occasionally meets the goals and priorities of the CPS Arts Education Plan including Staffing & Instruction, Partnerships, Community & Culture and Budget & Planning. To learn more, visit cpsarts.org/creative-schools-certification.

Supportive Schools



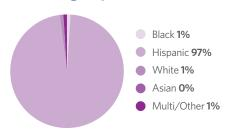
This school is in the process of being reviewed for its implementation of supports for social and emotional learning (SEL) and will receive a rating next year. For information about this new certification, visit www.cps.edu/sel.

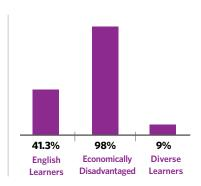
School Stats

School Type: Neighborhood

Grades Served: K-8 Enrollment: 1098

Demographics





Neighborhood Map



This map shows nearby schools and their SQRP ratings based on their performance in the 2014-15 school year. An interactive version of this map, the School Locator, is available at cps.edu/schools.

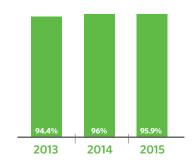
LEVEL 3 NOT ENOUGH DATA

LEVEL 1

LEVEL 2+

LEVEL 2

Attendance



School Connectedness

Students' reported sense of membership

in the school community on the 5Essentials survey

2013 2014 2015

Grades 3-8 On Track

English Learners

The percent of students meeting annual growth targets





LAST YEAR

NEUTRAI

LAST YEAR

Classroom Rigor

Students' perception of rigor in the classroom



THIS YEAR

STRONG

THIS YEAR



LAST YEAR

Suspension Practices

The percent of students who received one or more out-of-school suspensions





Parent Survey

NEUTRAL

Parent-Teacher Partnership

STRONG

STRONG

Response Rate: 57%

Teachers

