

# 2015 School Progress Report

# **Marcus Moziah Garvey Elementary School**

10309 S Morgan St Chicago, IL 60643

(773)535-2763 • http://marcusgarveyschoolchicago.weebly.com/ • @ChiPubSchools

# Level 1+ Level 2 Level 2 Level 3 Not Enough Data

#### **School Quality Rating**

This school recieved a Level 2 rating based on the CPS School Quality Rating Policy (SQRP). More information about what this rating means and how it is calculated is available at cps.edu/sqrp.

#### **Accountability Status: Provisional Support**

This school is in Provisional Support, based on this and last year's SQRP ratings. This means that the district may oversee this school's curriculum, student services, staff development, or budget. More information is available at cps.edu/LSC

#### **Student Growth**



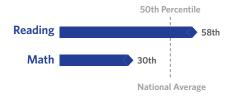
Student Growth at this school was below average, which means the change in NWEA test scores between Spring 2014 and Spring 2015 was less at this school than at other schools nationally with the same pretest score.



#### **Student Attainment**



Student Attainment at this school was average, which means NWEA test scores in Spring 2015 were about the same as the national average score.



## **School Culture & Climate**



This school is "Well-Organized for Improvement" which means that the school has a very strong culture and climate, suggesting the school is set up for success. Results are based on student and teacher responses to the My Voice, My School 5Essentials survey. For more information on this survey and additional measures of school culture and climate, visit cps.5-essentials.org/2015.



Teacher Participation:

86.7%

Student Participation:

84.5%

# **Early Education Award**



This school's preschool program has earned a Gold Circle of Quality award from the statewide quality rating system, meeting and exceeding the highest quality of standards for early learning programs. For more information, visit excelerateillinois.com.

# Healthy Schools





This school has achieved Healthy School Certified Status. Moving forward, the district will no longer use the HealthierUS School Challenge to determine a school's status. To better measure a school's commitment to a safe and healthy learning environment, schools must earn four badges to become Healthy CPS beginning SY16-17. Learn more by emailing oshw@cps.edu.

# **Creative Schools**



This school has an arts designation of Incomplete Data, and may or may not meet the goals and priorities of the CPS Arts Education Plan, but the school has insufficient data available to complete an assessment. To learn more, visit cpsarts.org/creative-schools-certification.

# **Supportive Schools**




This school is in the process of being reviewed for its implementation of supports for social and emotional learning (SEL) and will receive a rating next year. For information about this new certification, visit www.cps.edu/sel.

#### **School Stats**

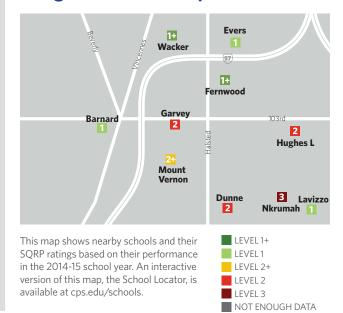
School Type: Neighborhood

**Enrollment:** 294 **Grades Served:** PE-8

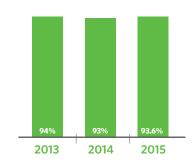
# **Demographics**



# **Neighborhood Map**



#### **Attendance**



# **School Connectedness**

Students' reported sense of membership in the school community on the 5Essentials survey





THIS YEAR

LAST YEAR

# Classroom Rigor

Students' perception of rigor in the classroom





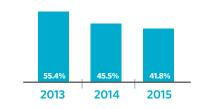
THIS YEAR LAST YEAR

#### **Grades 3-8 On Track**

Learners

Disadvantaged

Learners



## **English Learners**

The percent of students meeting annual growth targets





# **Suspension Practices**

The percent of students who received one or more out-of-school suspensions





#### **Parent Survey**

School Community

NEUTRAL

Parent-Teacher Partnership

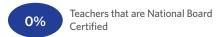
NEUTRAL

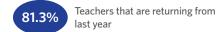
Quality of Facilities

STRONG

Response Rate: > 75%

#### **Teachers**





95.5% Teacher attendance

