

2015 School Progress Report

Michael Faraday Elementary School

3250 W Monroe St Chicago, IL 60624 (773)534-6670 • http://faradayelementary.org/ • @ChiPubSchools

Level 1+ Level 1 Level 2+ Level 2 Level 3 Not Enough Data

School Quality Rating

This school recieved a Level 2 rating based on the CPS School Quality Rating Policy (SQRP). More information about what this rating means and how it is calculated is available at cps.edu/sqrp.

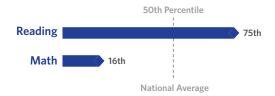
Accountability Status: Provisional Support

This school is in Provisional Support, based on this and last year's SQRP ratings. This means that the district may oversee this school's curriculum, student services, staff development, or budget. More information is available at cps.edu/LSC

Student Growth



Student Growth at this school was average, which means the change in NWEA test scores between Spring 2014 and Spring 2015 was about the same at this school as at other schools nationally with the same pretest score.



Student Attainment



Student Attainment at this school was average, which means NWEA test scores in Spring 2015 were about the same as the national average score.



School Culture & Climate



This school is "Not Yet Organized for Improvement" which means there are several weaknesses with the school's culture and climate, suggesting that the school is not set up for success. Results are based on student and teacher responses to the My Voice, My School 5Essentials survey. For more information on this survey and additional measures of school culture and climate, visit cps.5-essentials.org/2015.



Teacher Participation:

62.5%

Student Participation:

54.6%

Early Education Award



This school's preschool program has earned a Silver Circle of Quality award from the statewide quality rating system, meeting the quality of standards for early learning programs. For more information, visit excelerateillinois.com.

Healthy Schools





This school has achieved Healthy School Certified Status. Moving forward, the district will no longer use the HealthierUS School Challenge to determine a school's status. To better measure a school's commitment to a safe and healthy learning environment, schools must earn four badges to become Healthy CPS beginning SY16-17. Learn more by emailing oshw@cps.edu.

Creative Schools



This school has an arts designation of Incomplete Data, and may or may not meet the goals and priorities of the CPS Arts Education Plan, but the school has insufficient data available to complete an assessment. To learn more, visit cpsarts.org/creative-schools-certification.

Supportive Schools



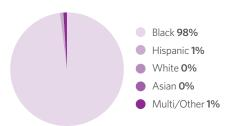
This school is in the process of being reviewed for its implementation of supports for social and emotional learning (SEL) and will receive a rating next year. For information about this new certification, visit www.cps.edu/sel.

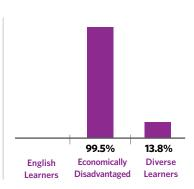
School Stats

School Type: Neighborhood

Enrollment: 370 **Grades Served:** PE-8

Demographics





Neighborhood Map



This map shows nearby schools and their SQRP ratings based on their performance in the 2014-15 school year. An interactive version of this map, the School Locator, is available at cps.edu/schools.

LEVEL 2

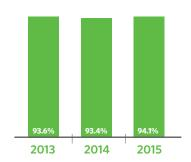
LEVEL 3

LEVEL 1

LEVEL 2+

NOT ENOUGH DATA

Attendance



School Connectedness

Students' reported sense of membership

in the school community on the

5Essentials survey

Students' perception of rigor in

the classroom

54.9% 50.7% 51.2% 2013 2014 2015

Grades 3-8 On Track

English Learners

The percent of students meeting annual growth targets





NEUTRAL

THIS YEAR

LAST YEAR

Classroom Rigor Suspension Practices

The percent of students who received one or more out-of-school suspensions





LAST YEAR

Parent Survey

School Community

NEUTRAL

Parent-Teacher Partnership

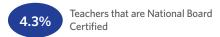
NEUTRAL

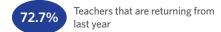
Quality of Facilities

VERY STRONG

Response Rate: 42%

Teachers





94% Teacher attendance





LAST YEAR