

2015 School Progress Report

Galileo Math & Science Scholastic Academy ES

820 S Carpenter St Chicago, IL 60607

(773)534-7070 • http://www.galileoscholasticacademy.org • @ChiPubSchools

Level 1

Level 2+

Level 3

Not Enough Data

School Quality Rating

This school recieved a Level 1+ rating based on the CPS School Quality Rating Policy (SQRP). More information about what this rating means and how it is calculated is available at cps.edu/sqrp.

Accountability Status: Good Standing

This school is in Good Standing, based on this and last year's SQRP ratings. This means that the Local School Council (LSC) will oversee this school's funding allocations, Continuous Improvement Work Plan (CIWP) and principal evaluations. More information is available at cps.edu/LSC

Student Growth



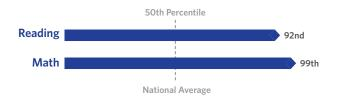
Student Growth at this school was above average, which means the change in NWEA test scores between Spring 2014 and Spring 2015 was greater at this school than at other schools nationally with the same pretest score.



Student Attainment



Student Attainment at this school was far above average, which means NWEA test scores in Spring 2015 were much higher than the national average score.



School Culture & Climate



This school is "Moderately Organized for Improvement" which means that the school has both strengths and weaknesses in their culture and climate. Results are based on student and teacher responses to the My Voice, My School 5Essentials survey. For more information on this survey and additional measures of school culture and climate, visit cps.5-essentials.org/2015.



Teacher Participation: 78.8%

Student Participation: 96.9%

Early Education Award

This school does not have a preschool program.

Creative Schools











This school is Developing in the arts. It occasionally meets the goals and priorities of the CPS Arts Education Plan including Staffing & Instruction, Partnerships, Community & Culture and Budget & Planning. To learn more, visit cpsarts.org/creative-schools-certification.

Healthy Schools





This school has achieved Healthy School Certified Status. Moving forward, the district will no longer use the HealthierUS School Challenge to determine a school's status. To better measure a school's commitment to a safe and healthy learning environment, schools must earn four badges to become Healthy CPS beginning SY16-17. Learn more by emailing oshw@cps.edu.

Supportive Schools



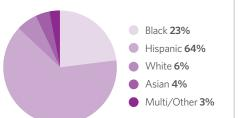
This school is in the process of being reviewed for its implementation of supports for social and emotional learning (SEL) and will receive a rating next year. For information about this new certification, visit www.cps.edu/sel.

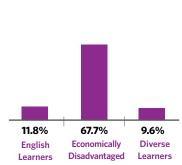
School Stats

School Type: Magnet

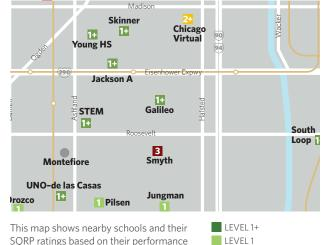
Enrollment: 560 **Grades Served:** K-8

Demographics





Neighborhood Map



This map shows nearby schools and their SQRP ratings based on their performance in the 2014-15 school year. An interactive version of this map, the School Locator, is available at cps.edu/schools.

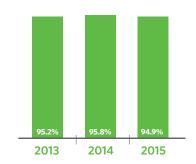
LEVEL 2

LEVEL 3

LEVEL 2+

NOT ENOUGH DATA

Attendance



56.9% 61.1% 52.3%

2014

English Learners

The percent of students meeting annual

growth targets

2015

2013

Grades 3-8 On Track

Parent Survey

School Community

WEAK

Parent-Teacher Partnership

WEAK

Quality of Facilities

STRONG

Response Rate: 36%

School Connectedness

Students' reported sense of membership in the school community on the 5Essentials survey

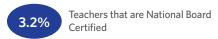


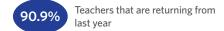


THIS YEAR

LAST YEAR

Teachers





95.8% Teacher attendance

Classroom Rigor

Students' perception of rigor in the classroom





LAST YEAR

Suspension Practices

The percent of students who received one or more out-of-school suspensions



51.1%

THIS YEAR



LAST YEAR

LAST YEAR