

# 2015 School Progress Report

#### **Fernwood Elementary School**

10041 S Union Ave Chicago, IL 60628 (773)535-2700 • • @ChiPubSchools

Level 1+
Level 1
Level 2+
Level 2
Level 3
Not Enough Data

#### **School Quality Rating**

This school recieved a Level 1+ rating based on the CPS School Quality Rating Policy (SQRP). More information about what this rating means and how it is calculated is available at cps.edu/sqrp.

#### Accountability Status: Good Standing

This school is in Good Standing, based on this and last year's SQRP ratings. This means that the Local School Council (LSC) will oversee this school's funding allocations, Continuous Improvement Work Plan (CIWP) and principal evaluations. More information is available at cps.edu/LSC

50th Percentile

National Average

50th Percentile

National Average

99th

94th

90th

91st

### **Student Growth**



Student Growth at this school was far above average, which means the change in NWEA test scores between Spring 2014 and Spring 2015 was much greater at this school than at other schools nationally with the same pretest score.

#### **Student Attainment**



Student Attainment at this school was far above average, which means NWEA test scores in Spring 2015 were much higher than the national average score.





This school is "Well-Organized for Improvement" which means that the school has a very strong culture and climate, suggesting the school is set up for success. Results are based on student and teacher responses to the My Voice, My School 5Essentials survey. For more information on this survey and additional measures of school culture and climate, visit cps.5-essentials.org/2015.



#### **Early Education Award**



This school's preschool program has earned a Silver Circle of Quality award from the statewide quality rating system, meeting the quality of standards for early learning programs. For more information, visit excelerateillinois.com.





This school has not achieved Healthy School Certified Status. Moving forward, the district will no longer use the HealthierUS School Challenge to determine a school's status. To better measure a school's commitment to a safe and healthy learning environment, schools must earn four badges to become Healthy CPS beginning SY16-17. Learn more by emailing oshw@cps.edu.

#### **Creative Schools**

Reading

Math

Reading |

Math



This school has an arts designation of Incomplete Data, and may or may not meet the goals and priorities of the CPS Arts Education Plan, but the school has insufficient data available to complete an assessment. To learn more, visit cpsarts.org/creative-schools-certification.

## **Supportive Schools**



This school is in the process of being reviewed for its implementation of supports for social and emotional learning (SEL) and will receive a rating next year. For information about this new certification, visit www.cps.edu/sel.


#### **School Stats**

School Type: Neighborhood

Enrollment: 342

#### Grades Served: PE-8





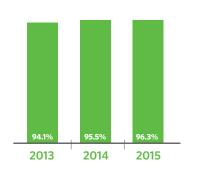
#### **Neighborhood Map**



version of this map, the School Locator, is available at cps.edu/schools.

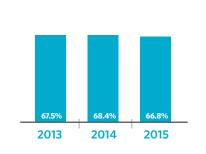



Attendance



School Connectedness Students' reported sense of membership in the school community on the 5Essentials survey VERY /FR STRONG STRONG THIS YEAR LAST YEAR **Classroom Rigor** Students' perception of rigor in the classroom VERY STRONG THIS YEAR LAST YEAR

Grades 3-8 On Track





**Suspension Practices** The percent of students who received one or more out-of-school suspensions



#### **Parent Survey**



