

# 2015 School Progress Report

### Lyman A Budlong Elementary School

2701 W Foster Ave Chicago, IL 60625 (773)534-2591 • http://www.budlongschool.com • @ChiPubSchools

Level 1+ Level 1
Level 2+
Level 2
Level 3
Not Enough Data

#### **School Quality Rating**

This school recieved a Level 2+ rating based on the CPS School Quality Rating Policy (SQRP). More information about what this rating means and how it is calculated is available at cps.edu/sqrp.

#### Accountability Status: Good Standing

This school is in Good Standing, based on this and last year's SQRP ratings. This means that the Local School Council (LSC) will oversee this school's funding allocations, Continuous Improvement Work Plan (CIWP) and principal evaluations. More information is available at cps.edu/LSC

# **Student Growth**



Student Growth at this school was average, which means the change in NWEA test scores between Spring 2014 and Spring 2015 was about the same at this school as at other schools nationally with the same pretest score.

# **Student Attainment**

ABOVE AVERAGE Student Attainment at this school was above average, which means NWEA test scores in Spring 2015 were higher than the national average score.



National Average

50th Percentile

57th

64th

#### School Culture & Climate



This school is "Organized for Improvement" which means that the school has a strong culture and climate with only a few areas for improvement. Results are based on student and teacher responses to the My Voice, My School 5Essentials survey. For more information on this survey and additional measures of school culture and climate, visit cps.5-essentials. org/2015.



## **Early Education Award**



This school's preschool program has earned a Gold Circle of Quality award from the statewide quality rating system, meeting and exceeding the highest quality of standards for early learning programs. For more information, visit excelerateillinois.com.





This school has achieved Healthy School Certified Status. Moving forward, the district will no longer use the HealthierUS School Challenge to determine a school's status. To better measure a school's commitment to a safe and healthy learning environment, schools must earn four badges to become Healthy CPS beginning SY16-17. Learn more by emailing oshw@cps.edu.

# **Creative Schools**

Reading

Math



This school is Strong in the arts. It nearly meets the goals and priorities outlined in the CPS Arts Education Plan, including Staffing & Instruction, Partnerships, Community & Culture, and Budget & Planning. To learn more, visit cpsarts.org/creative-schools-certification.

# **Supportive Schools**



This school is in the process of being reviewed for its implementation of supports for social and emotional learning (SEL) and will receive a rating next year. For information about this new certification, visit www.cps.edu/sel.

#### 2015 School Progress Report

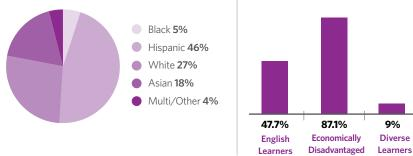
#### **School Stats**

School Type: Neighborhood

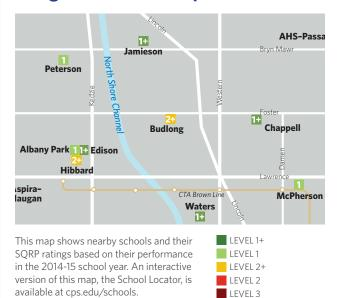
Enrollment: 866

#### Grades Served: PE-8

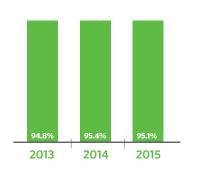


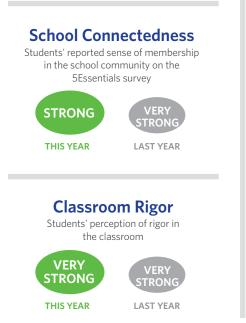


#### **Neighborhood Map**



Attendance





# 60.8% 60.5% 55.8%

2014

2015

2013

Grades 3-8 On Track



Suspension Practices The percent of students who received one or more out-of-school suspensions



#### Parent Survey

NOT ENOUGH DATA

