

## 2015 School Progress Report

### Marine Leadership Academy at Ames

1920 N Hamlin Ave Chicago, IL 60647 (773)534-4970 • http://www.marinemilitary.org • @ChiPubSchools

# Level 1+ Level 1 Level 2+

Not Enough Data

### **School Quality Rating**

This school recieved a Level 1+ rating based on the CPS School Quality Rating Policy (SQRP). More information about what this rating means and how it is calculated is available at cps.edu/sqrp.

### **Accountability Status: Provisional Support**

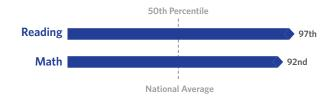
This school is in Provisional Support, based on this and last year's SQRP ratings. This means that the district may oversee this school's curriculum, student services, staff development, or budget. More information is available at cps.edu/LSC.

### **Student Growth**



Level 3

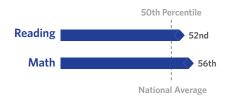
Student Growth at this school was far above average, which means the change in NWEA test scores between Spring 2014 and Spring 2015 was much greater at this school than at other schools nationally with the same pretest score.



### **Student Attainment**



Student Attainment at this school was average, which means NWEA test scores in Spring 2015 were about the same as the national average score.



### **School Culture & Climate**



This school is "Well-Organized for Improvement" which means that the school has a very strong culture and climate, suggesting the school is set up for success. Results are based on student and teacher responses to the My Voice, My School 5Essentials survey. For more information on this survey and additional measures of school culture and climate, visit cps.5-essentials.org/2015.



Teacher Participation:

78.6%

Student Participation: 76.9%

### **Early Education Award**

This school does not have a preschool program.

### Healthy Schools





This school has not achieved Healthy School Certified Status. Moving forward, the district will no longer use the HealthierUS School Challenge to determine a school's status. To better measure a school's commitment to a safe and healthy learning environment, schools must earn four badges to become Healthy CPS beginning SY16-17. Learn more by emailing oshw@cps.edu.

### **Creative Schools**



This school has an arts designation of Incomplete Data, and may or may not meet the goals and priorities of the CPS Arts Education Plan, but the school has insufficient data available to complete an assessment. To learn more, visit cpsarts.org/creative-schools-certification.

### Supportive Schools



This school is in the process of being reviewed for its implementation of supports for social and emotional learning (SEL) and will receive a rating next year. For information about this new certification, visit www.cps.edu/sel.

### **School Stats**

School Type: Military academy

**Enrollment:** 760 **Grades Served:** 6-12

# Demographics Black 16% Hispanic 82% White 1% Asian 1% Multi/Other 0%

13.8%

**English** 

Learners

97%

**Economically** 

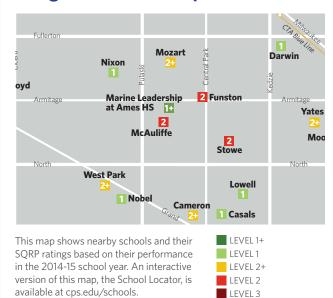
Disadvantaged

9.5%

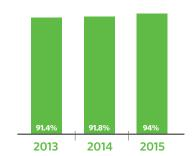
Diverse

Learners

### **Neighborhood Map**



### **Attendance**



# 46.4% 51.8% 50.9% 2013 2014 2015

**English Learners** 

The percent of students meeting annual

growth targets

Grades 3-8 On Track

## School Connectedness

Students' reported sense of membership in the school community on the 5Essentials survey





THIS YEAR

LAST YEAR

### **Suspension Practices**

The percent of students who received one or more out-of-school suspensions



37%

THIS YEAR



LAST YEAR

### Classroom Rigor Sus

Students' perception of rigor in the classroom





THIS YEAR

LAST YEAR

### **Parent Survey**

NOT ENOUGH DATA

### **School Community**

NOT ENOUGH DATA

### **Parent-Teacher Partnership**

NOT ENOUGH DATA

#### **Quality of Facilities**

NOT ENOUGH DATA

Response Rate: < 30%

### **Teachers**

