

2015 School Progress Report

Kenwood Academy High School

5015 S Blackstone Ave Chicago, IL 60615 (773)535-1350 • http://www.kenwoodacademy.org • @ChiPubSchools

Level 1+ Level 1 Level 2+

Not Enough Data

Level 2

Level 3

School Quality Rating

This school recieved a Level 1+ rating based on the CPS School Quality Rating Policy (SQRP). More information about what this rating means and how it is calculated is available at cps.edu/sqrp.

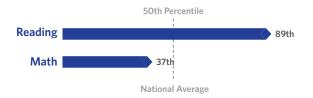
Accountability Status: Good Standing

This school is in Good Standing, based on this and last year's SQRP ratings. This means that the Local School Council (LSC) will oversee this school's funding allocations, Continuous Improvement Work Plan (CIWP) and principal evaluations. More information is available at cps.edu/LSC

Student Growth



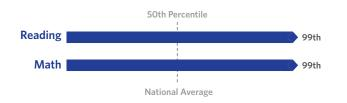
Student Growth at this school was average, which means the change in NWEA test scores between Spring 2014 and Spring 2015 was about the same at this school as at other schools nationally with the same pretest score.



Student Attainment



Student Attainment at this school was far above average, which means NWEA test scores in Spring 2015 were much higher than the national average score.



School Culture & Climate



This school is "Well-Organized for Improvement" which means that the school has a very strong culture and climate, suggesting the school is set up for success. Results are based on student and teacher responses to the My Voice, My School 5Essentials survey. For more information on this survey and additional measures of school culture and climate, visit cps.5-essentials.org/2015.



Teacher Participation: 87%

Student Participation: 84.7%

Early Education Award

This school does not have a preschool program.

Creative Schools





This school is Excelling in the arts. It meets the goals and priorities outlined in the CPS Arts Education Plan, including Staffing & Instruction, Partnerships, Community & Culture, and Budget & Planning. To learn more, visit cpsarts.

Healthy Schools





This school has not achieved Healthy School Certified Status. Moving forward, the district will no longer use the HealthierUS School Challenge to determine a school's status. To better measure a school's commitment to a safe and healthy learning environment, schools must earn four badges to become Healthy CPS beginning SY16-17. Learn more by emailing oshw@cps.edu.

Supportive Schools

org/creative-schools-certification.



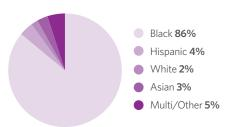
This school is in the process of being reviewed for its implementation of supports for social and emotional learning (SEL) and will receive a rating next year. For information about this new certification, visit www.cps.edu/sel.

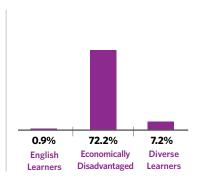
School Stats

School Type: Neighborhood

Grades Served: 7-12 **Enrollment:** 1757

Demographics





Neighborhood Map



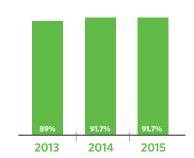
SQRP ratings based on their performance in the 2014-15 school year. An interactive version of this map, the School Locator, is available at cps.edu/schools.

LEVEL 3 NOT ENOUGH DATA

LEVEL 2+

LEVEL 2

Attendance



School Connectedness

Students' reported sense of membership

in the school community on the

5Essentials survey

2013 2014 2015

Grades 3-8 On Track

English Learners

The percent of students meeting annual growth targets





STRONG

THIS YEAR

LAST YEAR

NEUTRAI

LAST YEAR

Classroom Rigor

Students' perception of rigor in the classroom





THIS YEAR LAST YEAR

Suspension Practices

The percent of students who received one or more out-of-school suspensions





LAST YEAR

Parent Survey

NEUTRAL

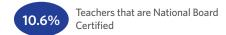
Parent-Teacher Partnership

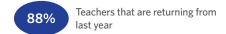
WEAK

NEUTRAL

Response Rate: 34%

Teachers





95.5% Teacher attendance

