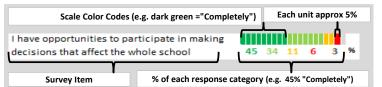
TONTI

HOW TO READ THIS REPORT



MEASURE SCORES

- Scores are calculated by aggregating the response items in that measure, giving more weight to those reponse items that are harder to agree with.
- Because schools are compared to other schools in the district, performance may be labeled "weak" despite having a majority of positive responses to individual items.

SCORE SCALE 80-100 VERY STRONG STRONG NEUTRAL WFAK

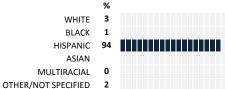
0-19 VERY WEAK

RESPONSE RATE

My School's Response Rate > 75%

- Results not reported for schools with a response rate less than 30%.
- · Response rate estimated by dividing the school's April 2015 enrollment by total number of children parents report having at the school.

SURVEYED PARENT RACE



SCHOOL RECOMMENDATION

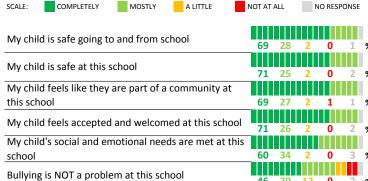
How likely are parents to recommend this school, on a scale of 1 to 10?

My School's Average Score

9.2

SCHOOL SAFETY

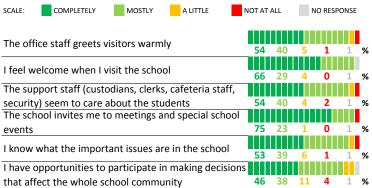
How much do you agree with the following statements about your child's school?



SCHOOL COMMUNITY

My School's Score	56	NEUTRAL
-------------------	----	---------

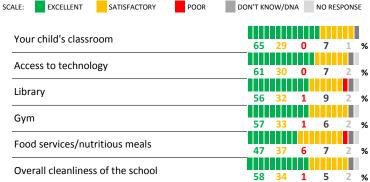
How much do you agree with the following statements about your child's school?



QUALITY OF FACILITIES

My School's Score	68	STRONG
-------------------	----	--------

How would you rate the quality of the following facilities at your school?



PARENT-TEACHER PARTNERSHIP

My School's Score	67	STRONG
-------------------	----	--------

How much do you agree with the following statements about your child's							
teacher?							
SCALE: COMPLETELY MOSTLY A LITTLE N	OT AT	ALL	N	O RESP	ONSE		
· · · · · · ·							
The teacher(s) respects me	87	12	0	0	1	%	
The teacher(s) does his or her best to help my child						Ė	
learn	84	15	1	0	1	%	
The teacher(s) always has my child's best interest in				TŤ.	TĪ	,,,	
mind	80	17	1		1	%	
I am comfortable sharing my concerns with this			ŵ	ıŭı	mì	/°	
5 ,	78	10			1	%	1
teacher(s)	/0	19				%	
My child can learn a lot from this teacher(s)	Щ	Щ	ЩШ	Щ	Щ	١.	
	80	17	1	0	1	%	
My child will be more successful as an adult because							S
of this teacher(s)	73	25	1	0	1	%	
The teacher(s) let me know what they are working							I
on in class	71	25	3	0	1	%	(
The teacher(s) contacts me personally to discuss my							_
child (strengths, weaknesses)	62	27	8	3	1	%	ı
The teacher(s) provides suggestions for how to							1
support my child in school	70	25	3	1	1	%	1
support my cima m sensor	-		_			. •	

ADDITIONAL ITEMS

How much do you agree with the following statements?

SCALE:	COMPLETELY	MOSTLY	A LITTLE	NOT A	T ALL		NO RES	SPONS	E
I'm hap	py with my child	l's summer le	arning					Ш	
opportu	unities.			62	33	3	1	2	%
I feel like grading practices in this school are fair				Щ	M	Щ			
-				67	30		0	1	%
The chil	ldren at this sch	ool respect th	e school staff	63	34	1	0	2	%
School ID .	610203	Netwo	rk - Network 8						

