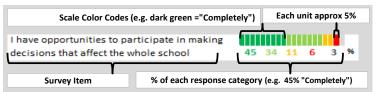
#### BARNARD

#### **HOW TO READ THIS REPORT**



#### **MEASURE SCORES**

#### Scores are calculated by aggregating the response items in that measure, giving more weight to those reponse items that are harder to agree with.

 Because schools are compared to other schools in the district, performance may be labeled "weak" despite having a majority of positive responses to individual items.



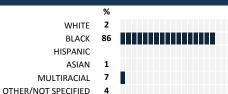
0-19 VERY WEAK

#### **RESPONSE RATE**

# My School's Response Rate 41%

- Results not reported for schools with a response rate less than 30%.
- Response rate estimated by dividing the school's April 2015 enrollment by total number of children parents report having at the school.

# SURVEYED PARENT RACE



#### SCHOOL RECOMMENDATION

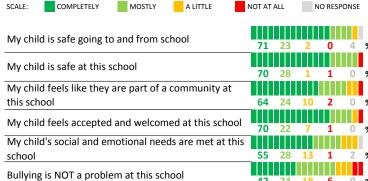
How likely are parents to recommend this school, on a scale of 1 to 10?

My School's Average Score

8.2

#### **SCHOOL SAFETY**

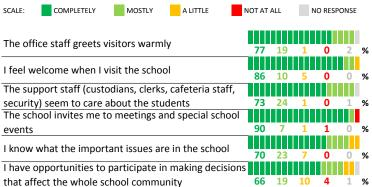
How much do you agree with the following statements about your child's school?



#### **SCHOOL COMMUNITY**

My School's Score	87	VERY STRONG

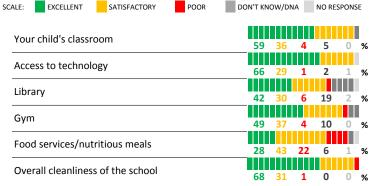
How much do you agree with the following statements about your child's school?



# **QUALITY OF FACILITIES**

My School's Score	53	NEUTRAL
-------------------	----	---------

How would you rate the quality of the following facilities at your school?



### PARENT-TEACHER PARTNERSHIP

My School's Score	41	NEUTRAL
-------------------	----	---------

How much do you agree with the following statements about your child's				
NOT AT	ALL	NO	RESPONS	E
76	14	5	<b>2</b> 2	%
hild				
75	18	5	<b>2</b> 0	%
st in				
72	19	5	<b>4</b> 0	%
76	16	4	<b>5</b> 0	%
70	23	5	<b>2</b> 0	%
ause				
60	29	5	<b>6</b> 0	%
ng				
63	19	10	6 2	%
s my				
66	19	7	<b>7</b> 0	%
	76 hild 75 st in 72 76 70 ause 60 ng 63 s my	76 14 hild 75 18 st in 72 19 76 16 70 23 ause 60 29 ng 63 19 s my	76 14 5 hild 75 18 5 st in 72 19 5 76 16 4 70 23 5 ause 60 29 5 ng 63 19 10	NOT AT ALL NO RESPONS  76 14 5 2 2  hild 75 18 5 2 0  st in 72 19 5 4 0  76 16 4 5 0  70 23 5 2 0  ause 60 29 5 6 0  ng 63 19 10 6 2  s my

# **ADDITIONAL ITEMS**

609788

How much do you agree with the following statements?

SCALE: COMPLETELY MOSTLY	A LITTLE	NOT AT ALL	NO RES	PONSE
I'm happy with my child's summer le	earning			
opportunities.		37 43	10 5	5 %
I feel like grading practices in this sc	hool are fair	58 33	5 <b>4</b>	1 %
The children at this school respect t	he school staff	51 40	8 1	0 %

Network - Network 10



support my child in school

School ID -

12