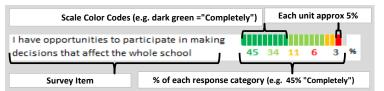
HOW TO READ THIS REPORT



LORCA

MEASURE SCORES

- Scores are calculated by aggregating the response items in that measure, giving more weight to those reponse items that are harder to agree with.
- Because schools are compared to other schools in the district, performance may be labeled "weak" despite having a majority of positive responses to individual items.

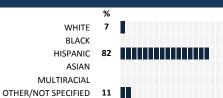


RESPONSE RATE

My School's Response Rate 44%

- Results not reported for schools with a response rate less than 30%
- Results not reported for subgroups of less than 10; however, subgroup responses are included in school's aggregate ("All") results.
- · Response rate estimated by dividing the school's April 2014 enrollment by total number of children parents report having at the school.

SURVEYED PARENT RACE



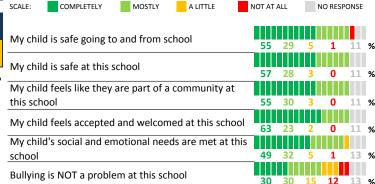
SCHOOL RECOMMENDATION

My School's Average Score

8.7

SCHOOL SAFETY

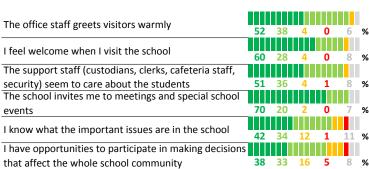
How much do you agree with the following statements about your child's school?



My School's Score

SCHOOL COMMUNITY







EXCELLENT

SCALE:

My School's Score 79	STRONG
----------------------	--------

How would you rate the quality of the following facilities at your school?

SATISFACTORY

Your child's classroom	64 18 0 5 13 %
Computer lab(s)	45 18 0 21 17 %
Library	52 20 4 12 15 16
<u>- </u>	52 20 1 12 15 %
ym	51 19 1 15 16 %
Food services/nutritious meals	27 22 6 15 12 1
	37 28 6 16 13 %
Overall cleanliness of the school	62 16 1 6 15 %

PARENT-TEACHER PARTNERSHIP

My School's Score	59	NEUTRAL
-------------------	----	---------

How much do you garee with the following statements about your child's

The teacher(s) respects me The teacher(s) does his or her best to help my child learn The teacher(s) always has my child's best interest in mind Tam comfortable sharing my concerns with this
The teacher(s) respects me 82 11 2 0 5 % The teacher(s) does his or her best to help my child learn 79 15 1 1 5 % The teacher(s) always has my child's best interest in mind 75 16 2 0 7 %
The teacher(s) does his or her best to help my child learn The teacher(s) always has my child's best interest in mind 79 15 1 1 5 % 75 16 2 0 7 %
The teacher(s) does his or her best to help my child learn The teacher(s) always has my child's best interest in mind 79 15 1 1 5 % 75 16 2 0 7 %
The teacher(s) does his or her best to help my child learn 79 15 1 1 5 % The teacher(s) always has my child's best interest in mind 75 16 2 0 7 %
learn 79 15 1 1 5 % The teacher(s) always has my child's best interest in mind 75 16 2 0 7 %
The teacher(s) always has my child's best interest in mind 75 16 2 0 7 %
mind 75 16 2 0 7 %
I am comfortable sharing my concerns with this
teacher(s) 68 21 4 0 7 %
A Control of the second of the
My child can learn a lot from this teacher(s) 75 17 2 0 6 %
My child will be more successful as an adult because
of this teacher(s) 64 26 4 0 6 %
The teacher(s) let me know what they are working
on in class 69 17 6 1 7 %
The teacher(s) contacts me personally to discuss my
child (strengths, weaknesses) 62 20 6 4 7 %
The teacher(s) provides suggestions for how to

66 22

ADDITIONAL ITEMS

How much do you agree w	vith the following statements?
-------------------------	--------------------------------

SCALE: COMPLETELY MOSTLY A LITTLE	NOT AT ALL NO RESPONSE
I'm happy with my child's summer learning opportunities.	45 29 7 5 14 %
I feel like grading practices in this school are fair	51 30 5 1 13 %
The children at this school respect the school staff	52 30 4 0 13 %
School ID - 610541 Network - Network 4	



support my child in school

DON'T KNOW/DNA NO RESPONSE