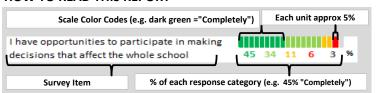
CARDENAS

MY VOICE, MY SCHOOL Parent/Guardian Survey 2014 Report

HOW TO READ THIS REPORT



MEASURE SCORES

 Scores are calculated by aggregating the response items in that measure, giving more weight to those reponse items that are harder to agree with.

• Because schools are compared to other schools in the district, performance may be labeled "weak" despite having a majority of positive responses to individual items.




0-19 VERY WEAK

RESPONSE RATE

My School's Response Rate 73%

- Results not reported for schools with a response rate less than 30%
- Results not reported for subgroups of less than 10; however, subgroup responses are included in school's aggregate ("All") results.
- · Response rate estimated by dividing the school's April 2014 enrollment by total number of children parents report having at the school.

SURVEYED PARENT RACE



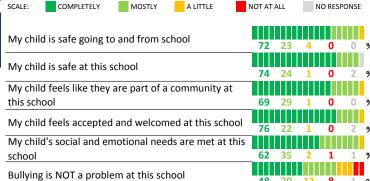
SCHOOL RECOMMENDATION

My School's Average Score

9.5

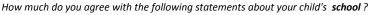
SCHOOL SAFETY

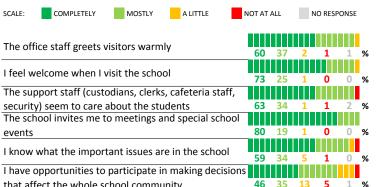
How much do you agree with the following statements about your child's school?



SCHOOL COMMUNITY

My School's Score	65	STRONG
-------------------	----	--------

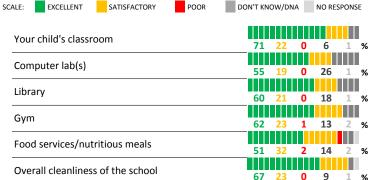




QUALITY OF FACILITIES

My School's Score	83	VERY STRONG
-------------------	----	-------------

How would you rate the quality of the following facilities at your school?



PARENT-TEACHER PARTNERSHIP

that affect the whole school community

My School's Score	74	STRONG
-------------------	----	--------

How much do you agree with the following statements about your child's						
teacher?						
SCALE: COMPLETELY MOSTLY A LITTLE	NOT AT	ALL	N	O RESP	ONSE	
The teach or/s) recorded as						
The teacher(s) respects me	89	10	0	0	1	%
The teacher(s) does his or her best to help my child						
learn	86	13	0	0	0	%
The teacher(s) always has my child's best interest in						
mind	82	16	1	0	1	%
I am comfortable sharing my concerns with this						
teacher(s)	80	17	1	0	2	%
My child can learn a lot from this teacher(s)	84	15	1	0	0	%
My child will be more successful as an adult because						•
of this teacher(s)	77	21	1	0	1	%
The teacher(s) let me know what they are working						
on in class	73	24	2	0	0	%
The teacher(s) contacts me personally to discuss my						
child (strengths, weaknesses)	64	27	5	2	1	%
The teacher(s) provides suggestions for how to						
. ,						

ADDITIONAL ITEMS

How much do you agree with the following statements?

SCALE: COMPLETELY MOSTLY A LITTLE	NOT AT ALL NO RESPONSE
I'm happy with my child's summer learning	
opportunities.	58 31 5 4 2 %
I feel like grading practices in this school are fair	
r reer like grading practices in this school are fair	70 26 2 1 0 %
The children at this school respect the school staff	
The children at this school respect the school stan	70 28 1 0 1 %
School ID - 610024 Network - Network 7	



support my child in school