

Jean Baptiste Beaubien Elementary School

O'Hare Elementary Network 5025 N Laramie Ave Chicago, IL 60630 ISBE ID: 150162990252078 School ID: 609796 Oracle ID: 22201

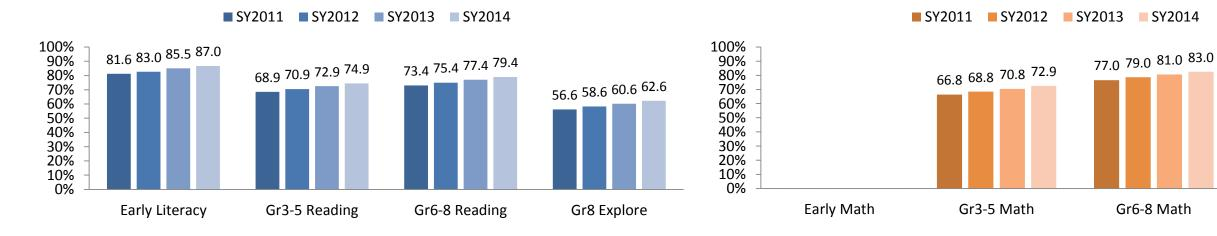
Mission Statement

To continue improving upon rigorous instruction and programs which will allow all students the opportunities to pursue and develop their abilities for college and career readiness; to provide character building activities for the development of self-discipline, self-awareness, tolerance and acceptance.

Strategic Priorities

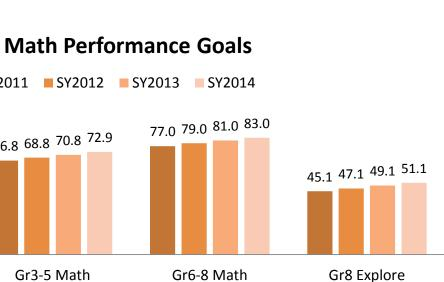
- 1. Allign CCSS to all Language Arts programs.
- 2. Allign CCSS to all math programs.
- 3. Increase before and after school programs to increase student enrichment and academic growth.

School Performance Goals



Literacy Performance Goals







Continuous Improvement Work Plan 2012 - 2014

Overview

The Continuous Improvement Work Plan (CIWP) is a stream-lined, strategic planning process for schools that also meets the state and federal requirements of a school improvement plan. The CIWP uses previous goal and priority setting completed by the schools from the Scorecard metrics, School Effectiveness Framework and Theory of Action. Please see the CIWP Planning Guide at <u>www.cps.edu/CIWP</u> for detailed instructions on completing the tool.

School Name

To get started, please select your school's name from the drop down list:

Jean Baptiste Beaubien Elementary School

Developing a CIWP Team

A CIWP team consists of 6 – 12 committed stakeholders that act as the steering committee for the entire CIWP planning process. The principal should serve as the chairperson of the CIWP Team, appointing other team members from the school and community, which can include members from the ILT and/or LSC. These CIWP Team members should have strengths in collaboration and consensus-building. While the CIWP Team needs to remain small, it should include people with a variety of perspectives.

CIWP Team

Name (Print)	Title,		
Chris Kotis	Principal		
Michelle Ludford	Assistant Principal		
Debbie Solka	Lead/ Resource Teacher		
Kim Beshorner	Special Education Facul		
Karen Stoll	ELL Teacher		
Kim Sineni/Maureen Bryers	LSC Member		
Sherry Siewierski	Parent/ Guardian		
Patia Colovos/Linda Ori	Classroom Teacher		
Georiga Lambpropolous	Classroom Teacher		
Sherry Kasten	Classroom Teacher		
Erica Loftus	Classroom Teacher		
Sandra Olson	Classroom Teacher		



e/Relationship

er

ılty



Jean Baptiste Beaubien Elementary School



Elementary Goal Setting

Instructions: Your school's data is organized by Scorecard categories. Using your current performance data and your SY2012 goals, determine the SY2013 & SY2014 performance goals for each metric. Note: ISAT scores include all students in the aggregates, including English Language Learners.

Academic Achievement

Pre-K - 2nd Grade	SY2011 Score	SY2012 Goal	SY2013 Goal	SY2014 Goal		SY2011 Score	SY2012 Goal	SY2013 Goal	SY2 G
Early Literacy % of students at Benchmark on DIBELS, IDEL	81.6	83.0	85.5	87.0	Early Math % of students at Benchmark on mClass	NDA	na	na	
3rd - 5th Grade									
Grade Level Performance - Reading % of students at or above grade level on Scantron/NWEA	68.9	70.9	72.9	74.9	Grade Level Performance - Math % of students at or above grade level on Scantron/NWEA	66.8	68.8	70.8	7:
Keeping Pace - Reading % of students making growth targets on Scantron/NWEA	67.4	69.4	71.4	73.4	Keeping Pace - Math % of students making growth targets on Scantron/NWEA	69.1	71.1	73.1	75
6th - 8th Grade									
Grade Level Performance - Reading % of students at or above grade level on Scantron/NWEA	73.4	75.4	77.4	79.4	Grade Level Performance - Math % of students at or above grade level on Scantron/NWEA	77.0	79.0	81.0	83
Keeping Pace - Reading % of students making growth targets on Scantron/NWEA	60.1	62.1	64.1	66.1	Keeping Pace - Math % of students making growth targets on Scantron/NWEA	70.6	72.6	74.6	76
8th Grade									
Explore - Reading % of students at college readiness benchmark	56.6	58.6	60.6	62.6	Explore - Math % of students at college readiness benchmark	45.1	47.1	49.1	51



Jean Baptiste Beaubien Elementary School



Elementary Goal Setting

Instructions: Your school's data is organized by Scorecard categories. Using your current performance data and your SY2012 goals, determine the SY2013 & SY2014 performance goals for each metric. Note: ISAT scores include all students in the aggregates, including English Language Learners.

Climate & Culture

All Grades	SY2011	SY2012 Goal	SY2013 Goal	SY2014 Goal		SY2011	SY2012 Goal	SY2013 Goal	SY2014 Goal
Attendance Rate Average daily attendance rate	95.7	96.0	96.2	96.4	Misconducts Rate of Misconducts (any) per 100	7.4	7.0	6.8	6.6

State Assessment

All Grades % Meets & Exceeds	SY2011 Score	SY2012 Goal	SY2013 Goal	SY2014 Goal	All Grades % Exceeds	SY2011 Score	SY2012 Goal	SY2013 Goal	SY2014 Goal
ISAT - Reading % of students meeting or exceeding state standards	86.6	88.6	90.6	92.6	ISAT - Reading % of students exceeding state standards	41.7	43.7	45.7	47.7
ISAT - Mathematics % of students meeting or exceeding state standards	89.5	91.5	93.5	95.5	ISAT - Mathematics % of students exceeding state standards	49.0	51.0	53.0	55.0
ISAT - Science % of students meeting or exceeding state standards	91.0	92.0	93.0	94.0	ISAT - Science % of students exceeding state standards	47.1	49.1	51.1	53.1



School Effectiveness Framework

Instructions: Evaluate your school from 1-4 on each of the Effective Practices of the School Effectiveness Framework in the drop down box under "Evaluation". Cite evidence from observations, any available data, surveys, etc. NOTE: 2= Typical School and 4 = Effective School **TIP: When entering text, press Alt + Enter to start a new paragraph.**

	Typical School	Effective School	Eviden
	Goals and theory of action		
ENSION 1:Leadership	 The school has established goals for student achievement that are aimed at making incremental growth and narrowing of achievement gaps. The school has a plan but may have too many competing priorities. 	 The school has established clear, measurable goals for student achievement aimed at aggressively narrowing the achievement gap and ensuring college and career readiness of all students at the school, grade, and classroom levels. The school has established a clear theory of action or strategic plan that outlines the school's priorities (derived from analysis of data) and key levers along with the anticipated impact when implemented with fidelity. 	Students, at all grade levels, are given var rigorous instruction and can assist studen All teachers set measurable goals to incre Our assessments include: • MAP/NWEA Testing (Grades 1-8) • ISAT Testing (Grades 3-8)) • DIBELS (Grades K-2) • CCSS /CPS Assessment • Rtl (Grades 1-8) • NUMATS (Grades 3-8) for students have • District Wide Writing Assessment (Grad • ACCESS Testing (K-8) • EXPLORE (Grade 8) • IAA (Grades 3-8) • WIDA W-APT (Grades K-8)
Ξ	Principal Leadership		
D	 Professional learning is organized through whole staff development but it is not tightly linked to what happens in teacher team meetings or 1:1 coaching cycles. Principal monitors instructional practice for teacher evaluations. School-wide or class specific vision is not consistently focused on college and career readiness 	 Principal creates a professional learning system that evaluates teacher need and interest and builds opportunities for growth in content knowledge and leadership Principal clarifies a vision for instructional best practice, works with each staff member to determine goals and benchmarks, monitors quality and drives continuous improvement. Principal establishes and nurtures a culture of college and career readiness through clarity of vision, internal and external communications and establishment of systems to support students in understanding and reaching these goals. Principal creates a system for empowered families and communities through accurate information on school performance, clarity on student learning goals, and opportunities for involvement. 	 Principal sets aside money for Protecteachers. In collaboration with the Principal clear mission for our school. Principal annually distributes the end of the Principal arranges for curriculum on new materials as well as the CCS. Principal holds weekly staff meetings that the Administration meetings that the Administration meetings that the Administration meetings are sell as through the month school web site. Principal presents biannual report. The Principal establishes an efficient the school community. Regular meetings are selled as the school community.



Evaluation nce 4 -> various assessments to ensure we are providing quality, ents where need be. crease student growth. ave achieved 90%+ in reading or math ades 7-8) -> 4 Professional Development opportunities for pal and ILT, the CIWP (formerly SIPAAA) sets a he School Scorecard. m experts to provide professional development CCSS. etings. Grade level teams also hold weekly may attend. Reports are submitted by Team nation to the community by holding an Open nthly newsletter, The Beaubien Banner and orts on the state of the school at LSC meetings. icient ILT with representatives from all areas on neetings are held.



School Effectiveness Framework

Typical School	Effective School	Evidence	Evaluation
Teacher Leadership			> 4
 A core group of teachers performs nearly all leadership duties in the school. A few voices tend to contribute to the majority of decision-making at the ILT and teacher team levels. Teacher learning and expertise is inconsistently shared after engagement in professional learning activities. 	 Each teacher is invested in the success of the school through leadership in one or more areas, including (but not limited to): -ILT membership -Grade/Course team lead Rtl team -Committee chair or membership -Mentor teacher -Curriculum team -Coach -Family liaison -Data team -Bilingual lead -SIPAAA/CWIP team -Union representative -Grant writer Each teacher has equity of voice in grade/course, ILT and whole staff meetings Each teacher is encouraged to share learning about effective practice from PD or visits to other schools 	 Well chosen, experienced staff from all areas of instructio the ILT Professional Development and regular team meetings Content Area Discussions Evaluating work that has been done in team and small gro Analyzing test results, student improvement/progress, an instruction in all grade and content areas 	oup meetings





School Effectiveness Framework

Typical School	Effective School	Evidenc
Instructional Leadership Team (ILT)		
 The ILT represents some or most grade levels or departments, but may not include critical areas of expertise, like special education, bilingual education or counseling. The ILT splits time and focus between improving teaching and learning and solving day-to-day operational concerns. The ILT organizes some whole staff professional development activities. Development at the teacher team or teacher level is not coordinated by the ILT. ILT decision-making is carried out in isolation, or without a clear process for staff-wide engagement. ILT engages in changes to practice in response to voiced concerns. ILT analyzes student test data if new data is available. 	 The school's ILT is assembled based on the combination of knowledge and expertise needed to make decisions for all students and staff. The ILT leads the work of improving teaching and learning school-wide The ILT leads the school's approach to professional development – whole staff PD, teacher teams, and coaching. The ILT facilitates two-way communication and engages all staff in participating in decision-making that advances the school's strategic focus. The ILT engages in regular reflection upon its own team processes and effectiveness and takes actions to improve its functioning and progress towards school-wide goals. The ILT regularly analyzes qualitative and quantitative data to monitor the implementation of school's plan and make adjustments accordingly 	 Well chosen, experienced staff from the ILT Professional Development and regonation of the Content Area Discussions Evaluating work that has been done. Analyzing test results, student implication in all grade and content
Monitoring and adjusting		
• Data for district assessments is occasionally analyzed at the school level, typically when new reports are made available. Analysis may lead to instructional practice.	• The school has a systematic approach to analyzing data relative to the school's theory of action on an ongoing basis—at the school level, department/grade level, and classroom level—in order to make adjustments to their focus and to target support for particular teachers and students.	 Grade level meetings Sharing ideas for differentiated in Analyzing NWEA results using des Ongoing data analysis meetings SPED monthly meetings w/the cas Mentoring (unofficially)



nce	Evaluation
>	4
from all areas of instruction are	e included on
regular team meetings	
lone in team and small group i mprovement/progress, and dif nt areas	-
>	4
instruction on a school wide le es cartes	evel
case manager to discuss new la	aws



School Effectiveness Framework

Instructions: Evaluate your school from 1-4 on each of the Effective Practices of the School Effectiveness Framework in the drop down box under "Evaluation". Cite evidence from observations, any available data, surveys, etc. NOTE: 2= Typical School and 4 = Effective School TIP: When entering text, press Alt + Enter to start a new paragraph.

	Typical School	Effective School	Eviden						
	Curriculum								
Core Instruct	 Curricular pacing/scope and sequence is most often determined by the pacing set forth in instructional materials or by an individual teacher. Each teacher develops his/her own units of instruction or follows what is suggested by the pacing provided in instructional materials. Text used for instruction exposes some students to grade-appropriate complexity and is heavily focused on fiction. Short- and long-term plans do not consistently differentiate by learner need. 	 Each grade level or course team has a year-long scope and sequence that maps out what Common Core or other state standards teachers should teach and in what order in core subject areas. Each grade level or course team develops/uses common units of instruction aligned to the standards. Text used for instruction exposes all students to a grade- appropriate level of complexity and informational texts to at least the CCSS-recommended levels by grade band. Short and long term plans include the supports necessary to ensure that students with disabilities and ELLs are able to gain core content knowledge and skills. 	 Quarterly lesson plans w/an emp Planning during team meetings a New reading series aligned to the The reading series was chosen to grades Inclusion & Pull-Out Programs Curriculum supported through ha Gifted program aligns their curric 						
Δ	Instructional materials	nstructional materials							
	 Core instructional materials vary between teachers of the same grade/course or are focused mainly on a single textbook with little exposure to standards- aligned supplemental materials. Instructional materials support a general curriculum with little differentiation for student learning need. 	 Each grade level or course team has a set of instructional materials that are aligned with standards. Instructional materials are supportive of students with disabilities as well as varying language proficiency levels of ELLs (including native language and bilingual supports). 	 Reading series has been purchase Looking to replace the Math Serie Bilingual Materials are available in SPED has instructional leveled rea SPED has textile math program Differentiated through out all grade 						
	Reading Materials Survey: In addition to evaluating your school in this area, we encourage schools to begin inventorying grade level literacy mat <u>www.surveymonkey.com/s/materialsurvey</u> . While this is not a comprehensive inventory of your school's instructional materials, this will help yo materials needed to help implement the Common Core State Standards in the upcoming school year.								



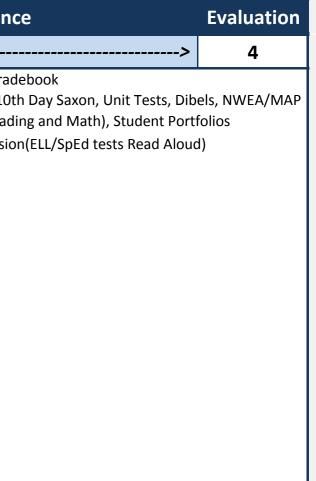
Evaluation nce 4 -----> phasis on CCSS always focusing on CCSS he CCSS to connect the primary, intermediate & upper hands-on activities riculum with high school 4 --> ased that are aligned w/CCSS. ries in the near future e in many topics readers and other materials rade levels and programs aterials by completing the survey at ou identify the additional literacy



School Effectiveness Framework

Typical School	Effective School	Eviden
Assessment		
 teachers need it—or teachers inconsistently bring it to teacher team meetings. Each grade level or course team administers the 	 School-wide, teacher team and classroom data is organized and available to all who need it immediately after each assessment. Each grade level or course team uses a comprehensive set of assessments – screening, diagnostic, benchmark, formative, and summative – to monitor student learning on a frequent basis. Assessment methods (e.g., student work, selected response, constructed response, performance task) are aligned with the standard(s) being assessed (e.g., knowledge mastery, reasoning proficiency, performance skills, ability to create products). Assessment accommodations and modifications are in place to ensure that students with disabilities and ELLs are able to appropriately demonstrate their knowledge and skills. 	 MAP, Dibels, Common Core, Grac Weekly Assessments, 5th and 10t Weekly Extended Response(Read Common Core-Highlighted Versio







School Effectiveness Framework

Typical School	Effective School	Evidence	Evaluation
Instruction		>	4
 Communication of the learning objective is inconsistent or lesson objectives do not consistently align to standards. Questioning is more heavily aimed at assessing basic student understanding and comprehension. Sequencing of lessons in most classes is primarily driven by the pacing suggested in instructional materials. Instruction is most often delivered whole-group with few opportunities for scaffolding learning or the level of rigor is not consistently high. Formative assessment during instruction is used occasionally or inconsistently between teachers. 	 procedures, as well as the relevance of the learning. , Each teacher uses low- and high-level questioning techniques that promote student thinking and understanding. Each teacher purposefully sequences and aligns standards-based objectives to build towards deep understanding and mastery of the standards. 	 Teachers use CCSS to develop, plan and execute rigorous lessor study. Use of the Hess Matrix to increase rigor of content and instruct Teachers use MAP test data in reading and math as well as Desprovide for meaningful differentiated instruction. Partner work/small group activities focusing on differentiation. Providing students with varied assessment opportunities touch intelligences. 	tion. 6 Cartes to





School Effectiveness Framework

Typical School	Effective School	Eviden
Intervention		
• Decision-making about how to determine which students are in need of intervention, what interventions they receive and how to determine the success of interventions is not regularly monitored. The intervention options are limited (sometimes one- size-fits-all), making it difficult to find a targeted solution to address a particular student's needs. Intervention monitoring and adjustments are left to teacher discretion without school-wide systems.	 The school has a systematic approach to administering screening assessments to identify students in need of academic intervention. The school has a systematic approach to administering diagnostic assessments to identify particular skills gaps. Interventions at the elementary level include in-class, small group instruction, push-in support provided by specialists, one on one support and additional supports outside of the classroom. Interventions at the secondary school level include small group instruction, double blocks in literacy and mathematics, push-in support provided by specialists, one on one support and additional supports on one support and additional supports outside of the classroom Interventions are closely monitored at the ILT, teacher team and individual teacher level so that adjustments can be made at least every 6 weeks. 	 The school has two dedicated Rth classroom teachers to identify stud Rth teachers meet consistently wir and plan for instruction. Clear communication between Rth occupational therapost, speech pat and classroom teachers.

	Whole staff professional development		
earnin.	 Whole staff professional development occurs regularly but is not tightly aligned to the school's priorities. Quality, effectiveness or relevance of professional development is not monitored. 	 The school has a year-long, focused plan for whole staff professional development aligned to school-wide priorities and growth goals. The school has a method for continually monitoring the effectiveness of all professional development (including coaching and teacher collaboration). School-wide structures ensure that professional development to teachers. 	 Whole staff professional developm Regular grade level meetings. ILT meetings that generate grade CCSS implemented this year. Grad correlate the CCSS to teaching.



nce	Evaluation		
>	4		
I teachers who work closely with the dents in need of services. vith classroom teachers to discuss progress			
ttl teachers, social worker, psy athologist, school counselor, c	-		
>	4		
> oment on in-service days.	4		
> oment on in-service days. e level meetings. ade level teams meet and plar			
e level meetings.			
e level meetings.			



School Effectiveness Framework

	Typical School	Effective School	Evidence Evaluation
3:	Grade-level and/or course teams		> 4
DIMENSION	 Teachers meet regularly but it is focused on a mix of activities—planning, professional development, and data analysis—that may change from week to week. Teachers do not have a regular opportunity to discuss progress monitoring data to track effectiveness of student intervention. Ownership for student learning results lies primarily with individual teachers. Planning typically takes place with general education teachers only. Special education, bilingual or other specialists typically plan and meet separately or only join the group occasionally. There are meeting agendas, but no clear protocols or norms for discussion. 	 Teachers collaborate in regular cycles: quarterly for long-term unit planning, weekly to analyze formative assessment data and plan weekly instruction. Teachers and specialists meet approximately every six weeks to discuss progress-monitoring data for students receiving intervention. Teacher teams share ownership for results in student learning. Teams are inclusive of general education, special education, bilingual teachers and other specialists. Teams are supported by an ILT member, team leader, or "expert", as appropriate. Teachers have protocols or processes in place for team collaboration. 	 Teachers take ownership as a grade level instead of individually. Teachers share materials and share instructional planning ideas. Discuss and help coordinate all aspects of the school. Teachers meet to discuss data and use it to plan accordingly to their strengths and weaknesses. Inclusive meetings weekly/daily. Meet quarterly with RTI to progress monitor. Grade level common prep times. Quarterly planning located in lesson planners. Lesson planners checked monthly for goals/standards by administration. Consultation/collaborative logs are shared inclusively with all teachers.
	Instructional coaching	> 4	
	 Coaching typically takes place through informal associations or is only focused on a smaller group of teachers. Formal support for new teachers comes from district-sponsored induction. Professional development decisions are not systematized and left to teacher initiative/discretion. 	 Every school has a coaching plan that identifies teacher needs, who provides the coaching, and how frequently. New teachers are provided with effective induction support. Teachers have individual professional development plans tailored to their needs. Teachers consistently receive quality feedback that supports their individual growth. Peer coaching and cross classroom visitation is also used as a form of coaching. 	 New teachers provided with mentors in the school and are able to participate in specific workshop opportunities Teachers develop mentor/mentee relationships and provide feedback Guidance by team leader Reading specialist provides support for differentiation Teacher handbook given to every teacher in the beginning of the school year Teachers receive administrative feedback





School Effectiveness Framework

	Typical School	Effective School	Eviden
ult	High expectations & College-going culture		
	• Some staff members reinforce expectations for all students to aspire to college and career ready standards, or expectations are only reinforced for some students.	 Every staff member reinforces school expectations for all students to aspire to college and career-ready standards. The school has developed and is executing an intentional plan to build and maintain a college-going culture. Every student has opportunities for authentic leadership and student voice 	 Staff members collaborate to plan Literato the Common Core Standards from Elem Collaborate across grade levels. Analyze with team: MAP scores, ISAT scores, ISAT scores Teacher tutoring before and after schoo Grade level teams will review and analyze enrichment and instruction. Train and support staff in digital tools to increase technology integration. Academic advising Bilingual programs, ESL, and testing Open House, parent-teacher conference Student Council and Beta Club (peer tuto)
4:(Relationships		
	 Some students form bonds with adult advocates. Patterns of interaction between adults and students and among students are inconsistent Students with disabilities are typically confined to a special education classroom with few opportunities to interact with peers. Student home language and culture is often overlooked. 	 All students have an adult advocate who cares about them deeply and supports them in achieving their goals Patterns of interactions, both between adults and students and among students, are respectful, with appropriate, fair responses to disrespectful behavior Students with disabilities are engaged in the school community, including both physical and social integration. Students' classroom experiences demonstrate value of home language and culture. 	 Guidance Counselors provide serve the opportunity to make good choine Character Education is taught three Staff in room 101 provide: Counseling, and social workers. Literature units and curricular action Cultural diversity is celebrated three movie night, and B-Show. Socialization activity period. Open effective communication be student achievement and behavior. Provide interpreters for various laboration.
	Behavior& Safety		
	 Discipline violations and positive behavior supports are handled differently between teachers without school wide norms. School environment occasionally leads to situations un-conducive to learning. 	 The school has a common, consistent school-wide approach to student discipline and tiered approach to behavioral intervention that recognizes and builds on positive behavior. Staff establishes and maintains a safe, welcoming school environment. 	 Annual review of emergency drills and e Monthly school safety drill Security Guard Safety Patrol Procedure for visitors when entered buil Behavior intervention plan when needed Behavior is monitored by the Student Co PTO sponsored events. Information is communicated through B conferences, and voicemail. Beaubien Elementary rules Clacercom rules and procedures



nce	Evaluation		
>	4		
racy and Math expectations that are rigorously aligned ementary to High School.			
cores, Common Core testing to ide	ntify strengths and		
ool yze data to plan appropriate RTI int	ervention,		
to enhance learning and teacher col	llaboration to		
ces and Reality Fair Itoring).			
>	4		
rough Literature across all grade levels. Iselors, psychiatrist, psychologist, group activities revolve around various cultures. Inrough life skill field trips, assemblies, dances, action is encouraged through our monthly between teacher and family about individual or. languages.			
	4		
emergency plan. uilding ed. Code of Conduct. Beaubien Banner, teacher websites	, email,		



School Effectiveness Framework

	Typical School	Effective School	Eviden
	Expectations		
Community Engagement	 Principal provides information to families on school performance in response to parent requests. Teachers provide information to families on their grading system, but families may be unclear on what successfully meeting the standard would look like. Families can learn about the transition process if they reach out to the school for information. 	 Principal provides clear information for families on school performance and accurately explains this information so that families understand its relevance to their children as well as the plan for improvement. Teachers provide clear information for families on what students are expected to achieve in a given grade level or course and examples of what meeting the standards looks like. Schools proactively provide information regarding school choices to families looking to relocate or to students in transition grades. 	 MAP/ISAT Scores, School Score C Beaubien Banner, newsletters, O School Counselor, SPED Transitio for them)
pu	Ongoing communication		
N 5: Family a	 Communication to families is typically conducted only during report card pick-up and in cases of behavior/academic concerns. 	• Teachers and other school staff engage in ongoing, two- way communication with families so that they know how their child is doing relative to grade-level expectations and how the families can support their child's learning at home, but also so that school staff can learn from the families about their child's strengths and needs.	 Progress reports, emails, phone of questionnaires (information on chill DeCartes, newsletters
SIO	Bonding		
DIMENSI	 The school has a business-like atmosphere. School staff provides occasional opportunities for families and community members to participate in authentic and engaging activities in the school community like student performances, exhibitions, literacy or math events, etc. 	 The school establishes and non-threatening, welcoming environment. The principal leads the work to empower and motivate families and community to become engaged. School staff provides frequent opportunities for families and community members to participate in authentic and engaging activities in the school community like student performances, exhibitions, literacy or math events, etc. 	 Movie Night, Welcoming Office S Drama Club, Science Fair, Chorus/E Volleyball, B-Show, Math Club, Cult Events, Reality Fair, Extended Scho Grade Level Performances.



Evaluation
Л
4 Up, website he right program
4
е,
e, websites,



School Effectiveness Framework

Instructions: Evaluate your school from 1-4 on each of the Effective Practices of the School Effectiveness Framework in the drop down box under "Evaluate observations, any available data, surveys, etc. NOTE: 2= Typical School and 4 = Effective School **TIP: When entering text, press Alt + Enter to start a new press**

	Typical School	Effective School	Evidence	
	Specialized support			
	 School provides required services to students within the school building/typical school hours. 	 School staff conducts intensive outreach to families in need of specialized support through home visits and collaboration with social services agencies. 	 School staff conducts intensive outreach to familie Home visits Collaboration with social service agencies Study groups at libraries after school hours and Crisis interventions Tutoring/teaching services for home-bound stu 	
	College & Career Exploration and election			
Supports	• Information about college or career choices is provided.	• The school provides early and ongoing exposure to experiences and information necessary to make informed decisions when selecting a college or career that connects to academic preparation and future aspirations.	 School provides exposure to experiences and information neco college or career that connects to academic preparation and a e Reality, science & high school fairs, City-wide competitions (Latin, Math Counts) Student council Guidance programs Fundraising and community awareness activities 	
SS	Academic Planning			
and Career Readiness		preparation, participation, and performance in their college and career aspirations and goals through a rigorous	 School provides support for student planning, preand career aspirations and goals through: Rigorous common core state standard academi 7th & 8th grade academic center 8th grade transition plans NEIU outreach participation Open-ended questioning opportunities Implementation of Hess Matrix (Bloom's taxonomic Differentiation in instruction, student products Units of study Field trips Investigative problem based learning opportunities (garden) 	
8 B B	Enrichment & Extracurricular Engagement			
6: College	• Extracurricular activities exist but may be limited in scope or students may not be purposefully involved in activities that align with their strengths and needs.	• The school ensures equitable exposure to a wide range of extracurricular and enrichment opportunities that build leadership, nurture talents and interests, and increase engagement with school.	Enrichment and extracurricular opportunities that help to bui student's engagement with the school include • Student Council • Hands-on volunteer program • Drama club • Chorus & band • Monthly activity mixors	

CHICAG PUBLIC SCHOOL				
Evaluation". Cite evidence from a new paragraph.				
ence	Evaluation			
>	4			
ch to families in need of specialized s	upport through			
ncies hours and on weekends -bound students				
>	4			
formation necessary to make informed decisio paration and future aspirations through:	ns when selecting a			
ies				
>	4			
anning proportion and participatio	n in their cellers			

planning, preparation, and participation in their college ugh: ard academic program

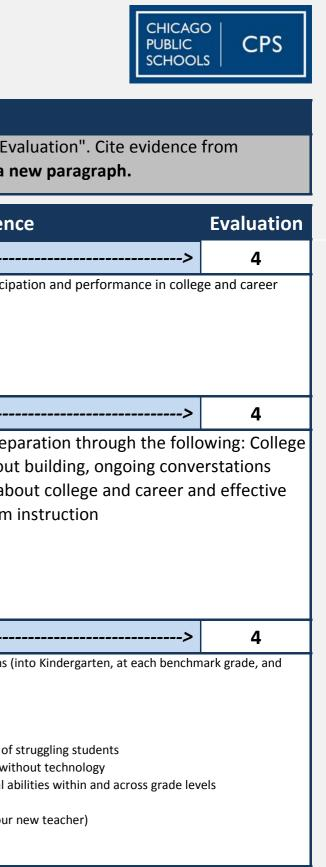
om's taxonomy) nt products and assessments g opportunities (garden)

hat help to build leadership, nurture talents and interests, and increase



School Effectiveness Framework

Typical School	Effective School	Eviden
College & Career Assessments		
 Students do not participate in college and career ready assessments 	• The school promotes preparation, participation, and performance in college and career assessments.	 School promotes preparation, particip assessments by NW talent search EXPLORE tests 8th grade transition plans Opportunity to take the SAT/ACT
College & Career Admissions and Affordability		
 Students in 11th and 12th grade are provided information on college options , costs and financial aid. 	• The school provides students and families with comprehensive information about college options and costs (HS only) The school ensures that students and families have an early and ongoing understanding of the college and career application and admission processes, including information on financial aid and scholarship eligibility.	School promotes college prep Banners displayed throughout with students and families about use of explore data to inform
Transitions		
• Transitions between key grades provide families with the required minimum paperwork/information.	 The school works to ensure effective transitions—into Kindergarten, at each "benchmark" grade, and from 8th to 9th. (HS only) The school connects students to school and community resources to help them overcome barriers and ensure the successful transition from high school to college. 	Activities to ensure effective transitions (i from 8th to 9th grade) include • Annual open house • Monthly newsletters • First Class email system • Collaborative meetings with parents of : • Voicemail system available to those wit • Teacher team collaborations to spiral al • Bi-lingual transition plan • Last day of school activities (meet your





School Effectiveness Framework

	Typical School	Effective School	Eviden
	Use of Discretionary Resources		
esource Alignment	 School discretionary funding is inconsistently aligned to identified needs and priorities. Outside funding or community partnerships are primarily limited to opportunities that present themselves to the school. Funding of non-priority initiatives is common throughout the year. 	 School allocates discretionary spending to align with identified needs and strategic priorities. School actively identifies and pursues opportunities to for outside funding or community partnerships to help meet student and staff needs. School maintains focus on use of resources for the student achievement growth necessary for every student to graduate college and career ready. 	 Laptop Cart LCD Projectors Elmos Updating textbooks that align with After school Counts Walk – A – Thon Trivia Night (Community Donation) Reality Fair (Volunteers and givean) 2 LSC Community Liaisons Keeps staff and teaching position Updated Rtl resources with Easy of the second s
8	Building a Team		
IMENSION 7:	 Hiring is conducted after a vacancy or expected vacancy is identified. All or nearly all applicants have little to no prior connection to the school. Interviews typically consist of an interview with the principal or a team from the school, but there are no opportunities to demonstrate knowledge or skill in the classroom. Grade/course teams are not intentionally designed. 	 Hiring is conducted after an assessment of student need, staff capacity and scheduling priorities. School actively works to build a pool of potential staff members through internships and part-time work. A multistep interview process includes a protocol for questioning and classroom lesson demonstrations to assess candidate expertise, philosophy and commitment. Grade/course teams are assembled to include the needed combination of knowledge and expertise. 	 Some teachers have student Some teachers are former parts Some subs are former/current parts Aids are former/current parts Created a community forum selection We are part of a Cluster (D) we communication and sharing be Staff is encouraged to pursue that will benefit our students All Teachers are highly quality
	Use of Time		
	 School schedule is designed based on number of minutes per subject or course. Teacher collaboration time is limited or occurs only before/after school. Intervention for struggling students happens at the discretion/initiative of individual teachers, during core courses. 	 School designs a "right fit" schedule based on student needs and school-wide growth goals. The school schedule allows for regular, meaningful collaboration in teacher teams. Struggling students receive structured intervention in dedicated blocks. 	 Common 45 minute preps for grad Leveled Math classes Schedules are based on district re Double blocking Science Labs Differentiated Instruction within a Rtl



nce	Evaluation	
>	4	
vith CCSS		
ions) eaways)		
ons y CBM		
>	4	
At taught here barents rent parents rents or from the community m for input on current principal with 4 other schools – •principal between area schools sue advanced degrees/endorsements sulified		
>	4	
ade level team members		
requirements as well as student needs		
n classrooms/subjects		



Jean Baptiste Beaubien Elementary School

Mission & Strategic Priorities

Instructions: Write in your Mission Statement. Using your key levers from the Theory of Action, develop 3 - 5 strategic priorities you will focus on over the next two years. Provide a Rationale using these guiding questions: What data (student achievement, school effectiveness framework, etc.) did you use to determine the priority? How does this priority impact instruction? How does this priority help you to achieve your goals? **Tip: When entering text, press Alt+Enter to start a new paragraph.**

Mission Statement

To continue improving upon rigorous instruction and programs which will allow all students the opportunities to pursue and develop their abilities for college and career readiness; to provide character building activities for the development of self-discipline, self-awareness, tolerance and acceptance.

Strategic Priorities

#	Priority Description: Write in the description of your priority.	Rationale: Write in your rationale (see instruc
1	Allign CCSS to all Language Arts programs.	To increase exceeds column by 3% on ISAT scores and increase growt
2	Allign CCSS to all math programs.	To increase exceeds column by 3% on ISAT scores and increase growt
3		Provide opprtunities for all students to attend enrichment activities a growth in math and reading proficiency.
4	Optional	
5	Optional	





uctions for guiding questions).

wth targets on NWEA reading by 3% by SY2014

wth targets on NWEA math by 3% by SY2014

s as well as intervention classes which will ensure student



Instructions: Develop milestones for each strategic priority that you will implement. Milestones are significant steps that a school must accomplish in the implementation of the strategic priority. Milestones are SMART (Specific, Measurable, Attainable, Realistic, and Time-bound). Indicate the category and group of students to which the milestone applies, the responsible party and the timeline. You will update the status and next steps throughout the year as part of your continuous improvement cycle.

Strategic Priority Description	Ration
Allign CCSS to all Language Arts programs.	To increase exceeds column by 3% on ISAT scores and increase SY2014
	512014

Action Plan

Milestones	Category	Target Group	Responsible Party	Start	Completed	Status	Comments & Next Steps
Professional Development for implementing Common Core literacy standards using the ILT team to report back to grade level teams.	Professional Development	All	Principal	Summer 2012	On-going		
Inventory exisiting texts in each classroom and determine if they align with CCSS. Invest in supplemental nonfiction texts where needed.	Instructional Materials	All	Principal	Summer 2012	On-going		
Provide supplies needed to implement the CCSS in all Language Arts programs.	Supplies	All		Summer 2012	On-going		
				<u> </u>			
	•						





nale

crease growth targets on NWEA reading by 3% by

Monitoring



Improvement Work Plan

Strategic Priority 1

Jean Baptiste Beaubien Elementary School





Priority 1 Page 2 of 2



Instructions: Develop milestones for each strategic priority that you will implement. Milestones are significant steps that a school must accomplish in the implementation of the strategic priority. Milestones are SMART (Specific, Measurable, Attainable, Realistic, and Time-bound). Indicate the category and group of students to which the milestone applies, the responsible party and the timeline. You will update the status and next steps throughout the year as part of your continuous improvement cycle.

Strategic Priority Description	Ration
Allign CCSS to all math programs.	To increase exceeds column by 3% on ISAT scores and incre

Action Plan

Responsible Target Completed Milestones Status Category Start Group Party Professional Professional Development for implementing Common Core math All Summer 2012 Principal On-going standards using the ILT team to report back to grade level teams. Development Investigate new math programs that align to the CCSS. Determine if Instructional current curriculum needs to be replaced or supplemental materials All Principal Summer 2012 On-going Materials need to be ordered. All Principal Summer 2012 Provide supplies needed to implement the CCSS in all math programs. Supplies On-going

Monitoring





nale

rease growth targets on NWEA math by 3% by SY2014

Comments & Next Steps



Instructions: Develop milestones for each strategic priority that you will implement. Milestones are significant steps that a school must accomplish in the implementation of the strategic priority. Milestones are SMART (Specific, Measurable, Attainable, Realistic, and Time-bound). Indicate the category and group of students to which the milestone applies, the responsible party and the timeline. You will update the status and next steps throughout the year as part of your continuous improvement cycle.

Strategic Priority Description	Ration
	Provide opprtunities for all students to attend enrichment a ensure student growth in math and reading proficiency.

Action Plan

Responsible Target Completed Milestones Category Start Status Group Party Provide reading and math before and after school After School/ All Principal Quarter 1 On-going interventions using NWEA data to flag students. Extended Day Provide enrichment opportunities to all students after After School/ All Principal Quarter 1 On-going school. Extended Day





nale

t activities as well as intervention classes which will

Comments & Next Steps



Instructions: Develop milestones for each strategic priority that you will implement. Milestones are significant steps that a school must accomplish in the implementation of the strategic priority. Milestones are SMART (Specific, Measurable, Attainable, Realistic, and Time-bound). Indicate the category and group of students to which the milestone applies, the responsible party and the timeline. You will update the status and next steps throughout the year as part of your continuous improvement cycle.

Strategic Priority Description	Ration

Action Plan

Milestones	Category	Target Group	Responsible Party	Start	Completed	Status	Comments & Next Steps	
	- 1						1	

Date Stamp November 22, 2012





nale

Monitoring



Instructions: Develop milestones for each strategic priority that you will implement. Milestones are significant steps that a school must accomplish in the implementation of the strategic priority. Milestones are SMART (Specific, Measurable, Attainable, Realistic, and Time-bound). Indicate the category and group of students to which the milestone applies, the responsible party and the timeline. You will update the status and next steps throughout the year as part of your continuous improvement cycle.

Strategic Priority Description	Ration

Action Plan

Milestones	Category	Target Group	Responsible Party	Start	Completed	Status	Comments & Next Steps	

Monitoring





nale